
Accepting Employer Plan Rollovers

What is an Employer-Sponsored Plan to IRA Rollover?

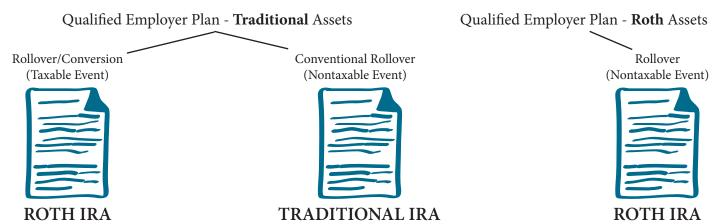
An employer-sponsored retirement plan to IRA rollover transaction is the movement of employer plan assets to an IRA.

Comparing Direct and Indirect Rollovers



Issue	Direct Rollover	Indirect Rollover			
Withholding	Not applicable	Automatic 20 percent withholding required NO WAIVING WITHHOLDING			
Titling of check or investment	Paid directly to an eligible retirement plan for the benefit of the distributee	Paid directly the distributee			
Reporting	 Employer reports distribution Receiving financial organization reports the contribution 				
Timing	Paid to the receiving plan as soon as administratively feasible	Deposit to the receiving plan within 60 days			

What Can Roll Where?



Ineligible Rollover Distributions

- A distribution which is part of a series of substantially equal periodic payments made over the life or life expectancy of the participant, the joint lives or life expectancies of the participant and his or her beneficiary, or for a specified period of 10 years or more
- Distributions which represent required minimum distributions (RMDs)
- Returns of excess contributions and excess deferrals under IRC Sec. 401(a) plans
- Deemed distributions of P.S. 58 costs (costs of life insurance coverage)
- Certain loan amounts that are treated as taxable distributions (Treas. Reg. 1.402(c)-2,A-4), and
- Hardship distributions from a qualified plan.



Who Can Roll

Spouse

- Spouse's own IRA
- Spouse as beneficiary of IRA established in name of deceased plan participant



Nonspouse

- Must be handled as direct rollover
- Rollover must be to "Inherited" Traditional or Roth IRA

How to Accept a Rollover Contribution

Accepting a direct rollover contribution

- 1. Collect irrevocable election IRA Rollover Certification Form
- 2. Establish receiving IRA (Traditional or Roth)
- 3. Systematically flag transaction as a rollover contribution
- 4. Report to the IRS on Form 5498
- 5. Retain rollover documents, IRA documents and copy of the check

Accepting an indirect rollover contribution

- 1. Validate rollover contribution IRA Rollover Certification Form
- 2. Establish receiving IRA (Traditional or Roth)
- 3. Systematically flag transaction as a rollover contribution
- 4. Report to the IRS on Form 5498
- 5. Retain rollover documents, IRA documents and copy of the check

CORRECTED (if checked)						
TRUSTEE'S or ISSUER'S name, street address, city, state, and ZIP code		1 IRA contributions (other than amounts in boxes 2-4, 8-10, 13a, and 14a) \$ 2 Rollover contributions	2015		IRA Contribution Information	
		\$ 3 Roth IRA conversion	Form 5498	otthuttons		
		amount	4 Recharacterized contributions		Сору В	
		\$	\$		For	
TRUSTEE'S or ISSUER'S federal identification no.	PARTICIPANT'S social security number	5 Fair market value of account	6 Life insurance cost included in box 1		Participant	
		\$	\$			
PARTICIPANT'S name		7 IRA SEP	SIMPLE Roth I		This information	
		\$	\$		is being	
Street address (including apt. no.)		10 Roth IRA contributions	+		furnished to the Internal	
((\$	distribution for 2011.		Revenue	
		12a RMD date			Service.	
			\$			
City, state, and ZIP code		13a Postponed contribution \$	13b Year 1	3c Code		
		14a Repayments	14b Code			
		l.				
A		\$				
Account number (see instructions)						
Form 5498	(keep for your records)		Department of the T	reasury -	Internal Revenue Service	






Department of the Treasury - Internal Revenue Service

Rollover Opportunities

- Termination of employment
 - Quit
 - Died
 - Fired
- Attainment of retirement age
- Disability
- In-service withdrawals
- Divorce
- Business
 - Closings
 - Downsizing
 - Mergers/acquisitions
- Life changes
 - Job change/loss
 - Retired/retiring
 - Divorce
 - Death of a loved one



Caution

- Discernment is key IRA owners don't always know what to ask for. Make sure to have adequate dialogue to ensure the goal is for retirement assets to be rolled to a Traditional IRA or Roth IRA
- To whom is the check made payable?
- Transactions forms can help to ensure compliant rollover transactions



