# 20**22** Instructions for Form 1040-NR

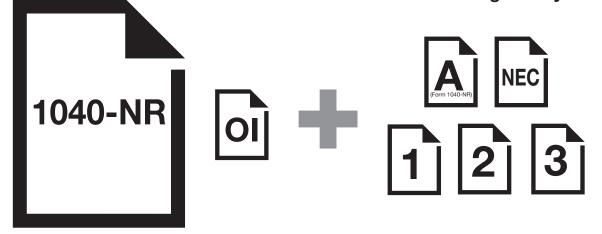
### **U.S. Nonresident Alien Income Tax Return**

**WIRS Form 1040-NR and Schedules** 

### Use the base form and Schedule OI...

only the schedules that are right for you!

Department of the Treasury Internal Revenue Service



### Form 1040-NR Helpful Hints

The lines on Form 1040-NR are arranged so that, in most instances, they are for the same tax items as the lines on 2022 Forms 1040 and 1040-SR.

You may also need the three Form 1040 numbered schedules: Schedule 1 (Form 1040), Additional Income and Adjustments to Income; Schedule 2 (Form 1040), Additional Taxes; and Schedule 3 (Form 1040), Additional Credits and Payments.

# You will need to complete the applicable items on Schedule OI (Form 1040-NR) and include that schedule with your Form 1040-NR. CAUTION: There are a Schedule A (Form 1040-NR) and a Schedule A (Form 1040). Do not use Schedule A (Form 1040-NR) with Form 1040 or Form 1040-SR. Use Schedule A (Form 1040-NR) only with Form 1040-NR. If using a Schedule A with Form 1040 or 1040-SR, use Schedule A (Form 1040-NR) only with Form 1040-NR.

Though you will need to file Form 1040-NR and Schedule OI (Form 1040-NR), you may not need to file the numbered schedules (Schedules 1 through 3 (Form 1040)), or Schedule A (Form 1040-NR) and Schedule NEC (Form 1040-NR). However, if your return is more complicated (for example, you claim certain deductions or credits or owe additional taxes, or you have U.S. source income not effectively connected with a U.S. trade or business), you will need to complete one or more of those schedules. Below is a general guide to which schedule(s) you will need to file based on your circumstances. See the instructions for the schedules later for more information. If you *e-file* your return, you will generally not notice much of a change and the software you use will generally determine which schedules you need.

You will need the Instructions for Form 1040. Throughout these instructions, you are directed to go to the Instructions for Forms 1040 (also known as the Instructions for Form 1040 (and 1040-SR)) for details on how to complete a line. **But**, in most instances, you will need to look at whether you must take exceptions into consideration when applying those instructions. The specific exceptions for a line are listed under the instructions for the line. Some of the exceptions noted repeatedly in the line instructions are below.

• A nonresident alien filing Form 1040-NR cannot have a Married filing jointly or a Head of household filing status.

• Certain tax benefits (such as the child tax credit, the credit for other dependents, and the additional child tax credit; and the premium tax credit for dependents) are only available in full to residents of Canada and Mexico and, to a limited extent, to residents of India and South Korea. These tax benefits cannot be claimed by other nonresident aliens.

• There are certain forms used by Form 1040 and Form 1040-SR filers that are **NOT** used by Form 1040-NR filers: for example, Form 2555, Form 965, and Schedule K-1 (Form 1120-S).

• The instructions for estates and trusts on the main form may, in certain instances, align more with the Instructions for Form 1041, U.S. Income Tax Return for Estates and Trusts, than with the Instructions for Form 1040, which are for individuals. If you are filing for a nonresident alien estate or trust, you will still need to follow the *Instructions for Schedule NEC*, later, if the estate or trust has U.S. source income that is not effectively connected with a U.S. trade or business. And there may be tax benefits and income inclusions on Form 1041 not applicable to a nonresident alien trust or estate.

IF YOU	THEN USE	
Can claim deductions and losses properly allocated and apportioned to income effectively connected with a U.S. trade or business. Do not include deductions and/or losses that relate to exempt income or to income that is not effectively connected with a U.S. trade or business.	Schedule A (Form 1040-NR) Note. Do not use Schedule A (Form 1040-NR) with Form 1040 or Form 1040-SR. Use Schedule A (Form 1040-NR) only with Form 1040-NR. With Form 1040 or 1040-SR, use Schedule A (Form 1040).	
Have income not effectively connected with a U.S. trade or business.	Schedule NEC (Form 1040-NR)	
Have additional income, such as business or farm income or loss, unemployment compensation, or prize or award money from a U.S. trade or business.	Schedule 1 (Form 1040), Part I	
Have any deductions to claim, such as student loan interest deduction, self-employment tax deduction, or educator expenses.	Schedule 1 (Form 1040), Part II	
Owe alternative minimum tax (AMT) or need to make an excess advance premium tax credit repayment.	Schedule 2 (Form 1040), Part I	
Owe other taxes, such as self-employment tax, household employment taxes, and additional tax on IRAs or other qualified retirement plans and tax-favored accounts.	Schedule 2 (Form 1040), Part II	
Can claim a nonrefundable credit (other than the child tax credit or the credit for other dependents), such as the foreign tax credit or general business credit.	Schedule 3 (Form 1040), Part I	
Can claim a refundable credit (other than the additional child tax credit), such as the net premium tax credit or qualified sick and family leave credits from Schedule H.	Schedule 3 (Form 1040), Part II	
Have other payments, such as an amount paid with a request for an extension to file or excess social security tax withheld.		

#### The Taxpayer Advocate Service (TAS) Is Here To Help You

#### What is the Taxpayer Advocate Service?

The Taxpayer Advocate Service (TAS) is an *independent* organization within the IRS that helps taxpayers and protects taxpayer rights. Their job is to ensure that every taxpayer is treated fairly and that you know and understand your rights under the <u>Taxpayer Bill of Rights</u>.

#### How can you learn about your taxpayer rights?

The Taxpayer Bill of Rights describes 10 basic rights that all taxpayers have when dealing with the IRS. Go to <u>TaxpayerAdvocate.IRS.gov</u> to help you understand what these rights mean to you and how they apply. These are **your** rights. Know them. Use them.

#### What can TAS do for you?

TAS can help you resolve problems that you can't resolve with the IRS. And their service is free. If you qualify for their assistance, you will be assigned to one advocate who will work with you throughout the process and will do everything possible to resolve your issue. TAS can help you if:

- Your problem is causing financial difficulty for you, your family, or your business;
- You face (or your business is facing) an immediate threat of adverse action; or
- You have tried repeatedly to contact the IRS but no one has responded, or the IRS has not responded by the date promised.

#### How can you reach TAS?

TAS has offices *in every state, the District of Columbia, and Puerto Rico*. Your local advocate's number is in your local directory at *TaxpayerAdvocate.IRS.gov/Contact-Us*. You can also call them at 877-777-4778.

#### How else does TAS help taxpayers?

TAS works to resolve large-scale problems that affect many taxpayers. If you know of one of these broad issues, please report it to them at <u>IRS.gov/SAMS</u>.

#### **TAS for Tax Professionals**

TAS can provide a variety of information for tax professionals, including tax law updates and guidance, TAS programs, and ways to let TAS know about systemic problems you've seen in your practice.

### Low Income Taxpayer Clinics (LITCs)

Low Income Taxpayer Clinics (LITCs) are independent from the Internal Revenue Service (IRS) and the Taxpayer Advocate Service (TAS). LITCs represent individuals whose income is below a certain level and who need to resolve tax problems with the IRS. LITCs can represent taxpayers in audits, appeals, and tax collection disputes before the IRS and in court. In addition, LITCs can provide information about taxpayer rights and responsibilities in different languages for individuals who speak English as a second language. Services are offered for free or a small fee. For more information or to find an LITC near you, see the LITC page at <u>TaxpayerAdvocate.IRS.gov/LITCMap</u> or IRS <u>Publication 4134</u>, Low Income Taxpayer Clinic List. This publication is available online at IRS.gov/Forms-Pubs or by calling the IRS toll free at 800-829-3676.

### Suggestions for Improving the IRS

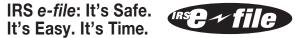
### **Taxpayer Advocacy Panel**

Taxpayers have an opportunity to provide direct feedback to the Internal Revenue Service (IRS) through the Taxpayer Advocacy Panel (TAP). The TAP is a Federal Advisory Committee comprised of an independent panel of citizen volunteers who listen to taxpayers, identify taxpayers' systemic issues, and make suggestions for improving IRS customer service. Contact TAP at <u>ImproveIRS.org</u>.

### Options for e-filing your returns—safely, quickly, and easily

### Why do 89% of Americans file their taxes electronically?

- Security—The IRS uses the latest encryption technology to safeguard your information.
- *Flexible Payments*—File early; pay by the due date of your return (not counting extensions)—April 18, 2023 (for most people).
- Greater Accuracy—Fewer errors mean faster processing.
- Quick Receipt—Get an acknowledgment that your return was received and accepted.
- Go Green-Reduce the amount of paper used.
- *Faster Refunds*—Join the eight in 10 taxpayers who get their refunds faster by using direct deposit and *e-file*.



Joining the more than 135 million Americans who are already using *e-file* is easy. Just ask your tax preparer or use commercial software. IRS *e-file* is the safest, most secure way to transmit your tax return to the IRS. Since 1990, the IRS has processed more than 1 billion *e-filed* tax returns safely and securely. There's no paper return to be lost or stolen.

Most tax return preparers are now required to use IRS *e-file*. If you are asked if you want to *e-file*, just give it a try. IRS *e-file* is now the norm, not the exception.

IRS.gov is the gateway to all electronic services offered by the IRS, as well as the spot to download forms at *IRS.gov/Forms*.

### Make your tax payments electronically—it's easy.

You can make payments online, by phone, or from a mobile device. Paying online is safe and secure; it puts you in control of paying your tax bill and gives you peace of mind. You determine the payment date, and you will receive an immediate confirmation from the IRS. Go to *IRS.gov/Payments* to see all your online payment options.

# Affordable Care Act—What You Need To Know

See Affordable Care Act—What You Need To Know in the Instructions for Form 1040 for details.

**Future developments.** For the latest information about developments related to Form 1040-NR and its instructions, such as legislation enacted after they were published, go to *IRS.gov/Form1040NR*.

### What's New

Filing status name changed to qualifying surviving spouse. The filing status qualifying widow(er) is now called qualifying surviving spouse. The rules for the filing status have not changed. The same rules that applied for qualifying widow(er) apply to qualifying surviving spouse. See <u>Qualifying Surviving Spouse</u>, later.

**Qualified disability trusts.** The exemption amount for a qualified disability is \$4,400 for 2022.

New lines 1a through 1z on Form 1040-NR. This year line 1 is expanded and there are new lines 1a through 1z. Some amounts that in prior years were reported on Form 1040-NR are now reported on Schedule 1 (Form 1040).

• Scholarships and fellowship grants are now reported on Schedule 1 (Form 1040), line 8r.

 Pension or annuity from a nonqualified deferred compensation plan or a nongovernmental section 457 plan are now reported on Schedule 1 (Form 1040), line 8t.
 Wages earned while incarcerated are now reported on Schedule 1

(Form 1040), line 8u.

Nontaxable Medicaid waiver payments on Schedule 1. For 2021, nontaxable amounts of Medicaid waiver payments reported on Form 1040-NR, line 1, were excluded from income on Schedule 1 (Form 1040), line 8z. For 2022, nontaxable amounts will be excluded on Schedule 1 (Form 1040), line 8s.

Credits for sick and family leave for certain self-employed individuals are not available. Self-employed individuals can no longer claim these credits.

Health coverage tax credit is not available. The health coverage tax

credit was not extended. The credit is not available after 2021.

Credit for child and dependent care expenses. The changes to the credit for child and dependent care expenses implemented by the American Rescue Plan Act of 2021 (ARP) were not extended. For 2022, the credit for child and dependent care expenses is nonrefundable. The dollar limit on qualifying expenses is \$3,000 for one qualifying person and \$6,000 for two or more qualifying persons. The maximum credit amount allowed is 35% of your employment-related expenses. For more information, see the Instructions for Form 2441 and Pub. 503.

Child tax credit and additional child tax credit. Many changes to the child tax credit (CTC) implemented by ARP were not extended. For 2022:

• The initial credit amount of the CTC

is \$2,000 for each qualifying child.

• The amount of CTC that can be claimed as a refundable credit is limited as it was in 2020, except the maximum additional child tax credit amount (ACTC) has increased to \$1,500 for each qualifying child.

A child must be under age 17 at the end of 2022 to be a qualifying child.
Bona fide residents of Puerto Rico are no longer required to have three or more qualifying children to be eligible to claim the ACTC. Bona fide residents of Puerto Rico may be eligible to claim the ACTC if they have one or more qualifying children.

For more information, see the Instructions for Schedule 8812 (Form 1040).

**Reporting requirements for Form 1099-K.** Form 1099-K is issued by third party settlement organizations and credit card companies to report payment transactions made to you for goods and services.

You must report all income on your tax return unless excluded by law, whether you received the income electronically or not, and whether you received a Form 1099-K or not. The box 1a and other amounts reported on Form 1099-K are additional pieces of information to help determine the correct amounts to report on your return.

If you received a Form 1099-K that shows payments you didn't receive or

is otherwise incorrect, contact the Form 1099-K issuer. Don't contact the IRS; the IRS can't correct an incorrect Form 1099-K. If you can't get it corrected, or you sold a personal item at a loss, see the instructions for Schedule 1 (Form 1040), lines 8z and 24z, later, for more reporting information.

All IRS information about Form 1099-K is available by going to *IRS.gov/1099K*.

### Reminders

**Due date of return.** File Form 1040-NR by April 18, 2023, if you were an employee and received wages subject to U.S. income tax withholding. The due date is April 18, instead of April 15, because of the Emancipation Day holiday in the District of Columbia—even if you don't live in the District of Columbia.

**Married filing status.** At the top of page 1 of Form 1040-NR, select the filing status Married filing separately if you are married even if you are not separated from your spouse. But see <u>Married Filing Separately</u>, later, for an exception.

**Form 1040-NR.** Refer to *Form* <u>1040-NR Helpful Hints</u>, earlier, for a comprehensive discussion of these instructions, including the references to the Instructions for Form 1040 that you see throughout these instructions.

**Required e-filing.** Tax return preparers must generally *e-file* Forms 1040-NR for tax returns filed for tax years ending on or after December 31, 2020, unless filing for a dual-status taxpayer, a fiscal-year taxpayer, a trust, or an estate. For these and other exceptions, see Notice 2020-70.

**Deductible IRA contributions.** You no longer need to be younger than age 70<sup>1</sup>/<sub>2</sub> to take a deduction for your contributions to an IRA. See Pub. 590-A.

Schedule LEP (Form 1040), Request for Change in Language Preference. Schedule LEP allows taxpayers to state a preference to receive written communications from the IRS in a language other than English. For more information, including which languages are available and how to file, see Schedule LEP.

### **Filing Requirements**

### **Do You Have To File?**

File Form 1040-NR if any of the conditions in Table A. Who Must File Form 1040-NR, later, apply to you.



You must still meet (1), (2), or (3) below to be exempt from AUTION filing a 2022 Form 1040-NR.

Exceptions. You do not need to file Form 1040-NR if you meet (1), (2), or (3) below.

1. You were a nonresident alien student, teacher, or trainee who was temporarily present in the United States under an "F," "J," "M," or "Q" visa, and you have no income that is subject to tax under section 871 (that is, the income items listed on page 1 of Form 1040-NR, lines 1a through 1h, 2b, 3b, 4b, 5b, 7, and 8, and Schedule NEC (Form 1040-NR), lines 1 through 12).

2. You were a student or business apprentice who was eligible for the

benefits of Article 21(2) of the United States-India Income Tax Treaty, you are single or a qualifying surviving spouse, and your gross income for 2022 was less than or equal to \$12.950 if single (\$25.900 if a qualifying surviving spouse). See chapters 5 and 7 of Pub. 519 for more details on these treaty benefits.

You were a partner in a U.S. partnership that was not engaged in a trade or business in the United States during 2022 and your Schedule K-1 (Form 1065) includes only income from U.S. sources reportable on Schedule NEC (Form 1040-NR), lines 1 through 12.

*If the partnership withholds* taxes on this income in 2023 ION and the tax withheld and reported in box 10 of Form 1042-S is less or more than the tax due on the income, you will need to file Form 1040-NR for 2023 to pay the underwithheld tax or claim a refund of the overwithheld tax.

Even if you do not otherwise TIP have to file a return, you should file one if you can get money back. For example, you should file if one of the following applies.

1. You are eligible to get a refund of any federal income tax withheld.

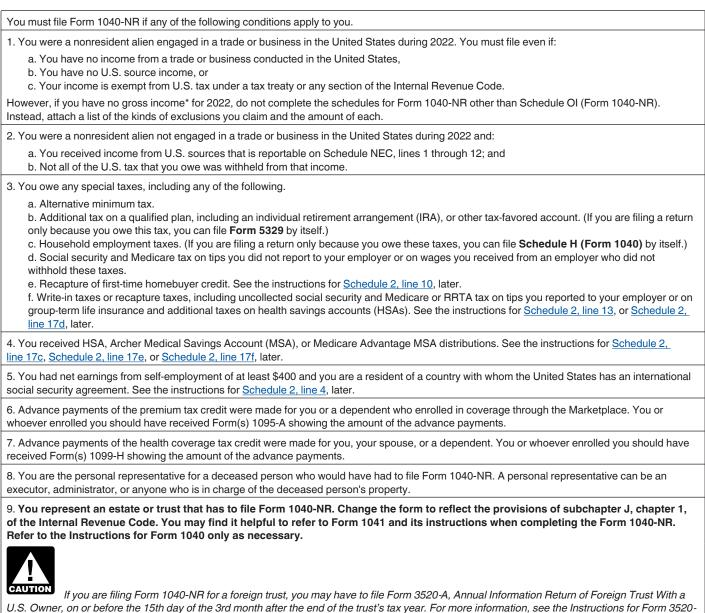
2. You are engaged in a U.S. trade or business and are eligible for any of the following credits.

- a. Additional child tax credit.
- b. Credit for federal tax on fuels.
- c. Premium tax credit.

d. Credits for sick and family leave.

You should also consider filing a return if you received a Form 1099-B (or substitute statement). See Pub. 501 for more details.

#### Table A. Who Must File Form 1040-NR



Α.

10. You held a qualified investment in a qualified opportunity fund (QOF) at any time during the year. You must file your return with Form 8997 attached. See Form 8997 for additional reporting requirements.

11. You are a dual-resident taxpayer and you would like to be treated as a nonresident of the United States for purposes of figuring your income tax liability. You may need to file your return with a Form 8833 attached. See Form 8833 for additional information.

\* Gross income means all income you received in the form of money, goods, property, and services that is not exempt from tax. In most cases, it includes only income from U.S. sources. Gross income includes gains, but not losses, from asset transactions. Gross income from a business means, for example, the amount on Schedule C (Form 1040), line 7; or Schedule F (Form 1040), line 9. But, in figuring gross income, do not reduce your income by any losses, including any loss on Schedule C (Form 1040), line 7; or Schedule F (Form 1040), line 9.

### Requirement to reconcile advance payments of the premium tax cred-

it. See Requirement to reconcile advance payments of the premium tax credit under Filing Requirements in the Instructions for Form 1040 for details.

**Exception 1.** If you are filing Form 1040-NR, you can claim the premium tax credit for dependents only if you

are a U.S. national; resident of Canada, Mexico, or South Korea; or a student or business apprentice eligible for the benefits of Article 21(2) of the United States–India Income Tax Treaty. See Pub. 974.

*Exception 2.* You cannot use advance payments made for your spouse, as a Form 1040-NR filer cannot file a joint return.

**Exception 3.** If your filing status at the top of page 1 on Form 1040-NR is Married filing separately, you cannot take the premium tax credit unless you meet the criteria of one of the exceptions under *Married taxpayers* in the Instructions for Form 8962.

**Filing a deceased person's return.** The personal representative must file the return for a deceased person who

was required to file a return for 2022. A personal representative can be an executor, administrator, or anyone who is in charge of the deceased person's property.

Filing for an estate or trust. If you are filing Form 1040-NR for a nonresident alien estate or trust, change the form to reflect the provisions of subchapter J, chapter 1, of the Internal Revenue Code. You may find it helpful to refer to Form 1041 and its instructions for some purposes when completing the Form 1040-NR rather than looking to these instructions for details.



If you are filing Form 1040-NR for a foreign trust, you may CAUTION have to file Form 3520-A.

Annual Information Return of Foreign Trust With a U.S. Owner, on or before the 15th day of the 3rd month after the end of the trust's tax year. For more information, see the Instructions for Form 3520-A.

### **Simplified Procedure for Claiming Certain Refunds**

You can use this procedure only if you meet all of the following conditions for the tax year.

• You were a nonresident alien.

• You were not engaged in a trade or business in the United States at any time.

 You had no income that was effectively connected with the conduct of a U.S. trade or business.

• Your U.S. income tax liability was fully satisfied through withholding of tax at the source.

 You are filing Form 1040-NR solely to claim a refund of U.S. tax withheld at the source under chapter 3 or tax withheld under chapter 4 (FATCA).

**Example.** Alex is a nonresident alien individual. The only U.S. source income Alex received during the year was dividend income from U.S. stocks. The dividend income was reported to Alex on Form(s) 1042-S. On one of the dividend payments, the withholding agent incorrectly withheld at a rate of 30% (instead of 15%). Alex is eligible to use the simplified procedure.

### How To Complete Form 1040-NR Using the Simplified Procedure

If you meet all of the conditions listed earlier for the Simplified Procedure for the tax year, complete Form 1040-NR and Schedules NEC and OI (Form 1040-NR) as follows.

Page 1 of Form 1040-NR. Enter your name, identifying number (defined in *Identifying Number*, later), and all address information requested at the top of page 1. If your income is not exempt from tax by treaty, leave the rest of page 1 blank. If your income is exempt from tax by treaty. enter the exempt income on line 1k and leave the rest of page 1 blank.

Schedule NEC (Form 1040-NR). Complete the lines on this form as indicated below.

Lines 1a through 12 of Schedule NEC (Form 1040-NR). Enter the amounts of gross income you received from dividends, dividend equivalents, interest, royalties, pensions, annuities, and other income. If any income you received was subject to backup withholding or withholding at source, you must include all gross income of that type that you received. The amount of each type of income should be shown in the column under the appropriate U.S. tax rate, if any, that applies to that type of income in your particular circumstances.

If you are entitled to a reduced rate of, or exemption from, withholding on the income pursuant to a tax treaty, the appropriate rate of U.S. tax is the same as the treaty rate. Use column (d) if the appropriate tax rate is other than 30%, 15%, or 10%, including 0%.

**Example.** Logan is a nonresident alien individual. The only U.S. source income Logan received during the year was as follows.

- 4 dividend payments.
- 12 interest payments.

All payments were reported to Logan on Form(s) 1042-S. On one of the dividend payments, the withholding agent incorrectly withheld at a rate of 30% (instead of 15%). There were no other withholding discrepancies. Logan must report all 4 dividend payments. Logan is not required to report any of the interest payments.

**Note.** Payments of gross proceeds from the sale of securities or regulated futures contracts are generally exempt from U.S. tax. If you received such payments and they were

subjected to backup withholding, specify the type of payment on line 12 and show the amount in column (d).

Lines 13 through 15 of Schedule NEC (Form 1040-NR). Complete these lines as instructed on the form.

Page 2 of Form 1040-NR—Lines 23a through 35e and signature. Provide the information indicated below

*Line 23a.* Enter on line 23a the tax on income not effectively connected with a U.S. trade or business from Schedule NEC, line 15.

Line 24. Enter your total income tax liability on line 24.

Line 25b. Enter the total amount of U.S. tax withheld from Form(s) 1099.

*Line 25g.* Enter the total amount of U.S. tax withheld on income not effectively connected with a U.S. trade or business from Form(s) 1042-S.

Line 33. Add lines 25d, 25e, 25f, 25g, 26, and 32. This is the total tax you have paid.

Lines 34 and 35a. Enter the difference between line 24 and line 33. This is your total refund.

You can have the refund deposited into more than one account. See Lines 35a Through 35e—Amount *Refunded to You*, later, for more details.

*Line 35e.* You may be able to have your refund check mailed to an address that is not shown on page 1. See Line 35e, later, for more details.

Signature. You must sign and date your tax return. See Sign Your Return, later.

Schedule OI (Form 1040-NR). You must answer all questions. For item L, identify the country, tax treaty article(s) under which you are applying for a refund of tax, the number of months in prior years that you claimed the treaty benefit, and the amount of exempt income in the current year. Also attach Form 8833 if required.

**Note.** If you are claiming a reduced rate of, or exemption from, tax based on a tax treaty, you must generally be a resident for income tax purposes of

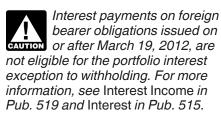
the particular treaty country within the meaning of the treaty and you cannot have a permanent establishment or fixed base in the United States. You can download the complete text of most U.S. tax treaties at IRS.gov. Go to IRS.gov, enter "tax treaties" in the search box at the top of the page, and click on United States Income Tax Treaties - A to Z. Technical explanations for many of those treaties are also available at that site.

If you are claiming an exemption from tax under chapter 4, you must qualify for a reduced rate of, or exemption from, tax for chapter 3 purposes unless the payment is not an amount subject to chapter 3 withholding. See Regulations section 1.1441-2(a).

Documentation. You must attach acceptable proof of the withholding for which you are claiming a refund. If you are claiming a refund of backup withholding tax based on your status as a nonresident alien, you must attach a copy of the Form 1099 that shows the income and the amount of backup withholding. If you are claiming a refund of U.S. tax withheld at source under chapter 3 or tax withheld under chapter 4, you must attach a copy of the Form 1042-S that shows the income and the amount of U.S. tax withheld. Attach the forms to the left margin of page 1.

#### **Additional Information**

**Portfolio interest.** If you are claiming a refund of U.S. tax withheld from portfolio interest, include a description of the relevant debt obligation, including the name of the issuer, CUSIP number (if any), interest rate, and the date the debt was issued.



Withholding on distributions. If you are claiming an exemption from withholding on a distribution from a U.S. corporation with respect to its stock because the corporation had insufficient earnings and profits to support dividend treatment, you must attach a statement that identifies the distributing corporation and provides the basis for the claim.

If you are claiming an exemption from withholding on a distribution from a mutual fund or real estate investment trust (REIT) with respect to its stock because the distribution was designated as long-term capital gain or a nondividend distribution, you must attach a statement that identifies the mutual fund or REIT and provides the basis for the claim.

If you are claiming an exemption from withholding on a distribution from a U.S. corporation with respect to its stock because, in your particular circumstances, the transaction qualifies as a redemption of stock under section 302, you must attach a statement that describes the transaction and presents the facts necessary to establish that the payment was a complete redemption, a disproportionate redemption, or not essentially equivalent to a dividend.

### **Items To Note**

Special rules for former U.S. citizens and former U.S. long-term residents. If you renounced your U.S. citizenship or terminated your long-term resident status, you may be subject to special rules. See <u>Special</u> <u>Rules for Former U.S. Citizens and</u> <u>Former U.S. Long-Term Residents</u> (Expatriates), later.

Self-employment tax. You must pay self-employment tax on your self-employment income if an international social security agreement in effect between your country of tax residence and the United States provides that you are covered under the U.S. social security system. Enter the tax on Schedule 2 (Form 1040), line 4. See Line 4 under Instructions for Schedule 2, later, for additional information. Enter the deductible part of your self-employment tax on Schedule 1 (Form 1040), line 15. Attach Schedule SE (Form 1040). See the Instructions for Schedule SE (Form 1040) for additional information.

Social security or Medicare taxes withheld in error. If you are a foreign student or exchange visitor on an F-1, J-1, M-1, or Q visa, and social security or Medicare taxes were withheld on your wages in error, you may want to file Form 843, Claim for Refund and Request for Abatement, to request a refund of these taxes. For more information, see *Students and Exchange Visitors* in chapter 8 of Pub. 519, U.S. Tax Guide for Aliens.

**Other reporting requirements.** You may also have to file other forms, including the following.

• Form 8833, Treaty-Based Return Position Disclosure Under Section 6114 or 7701(b).

• Form 8840, Closer Connection Exception Statement for Aliens.

• Form 8843, Statement for Exempt Individuals and Individuals With a Medical Condition.

• Form 8938, Statement of Specified Foreign Financial Assets.

Dual-resident taxpayer holding specified foreign financial assets. Special reporting requirements for Form 8938 apply to dual-resident taxpayers holding specified foreign financial assets and taxed for all or a portion of the year as nonresident aliens under Regulations section 301.7701(b)-7. For more information, see the Instructions for Form 8938, in particular, Special rule for dual resident taxpayers under Who Must File.

### Additional Information

If you need more information, our free publications may help you. Pub. 519 will be the most beneficial, but the following publications may also help.

Pub. 501	Dependents, Standard Deduction, and Filing Information
Pub. 525	Taxable and Nontaxable Income
Pub. 529	Miscellaneous Deductions
Pub. 597	Information on the United
	States–Canada Income Tax
	Treaty

These free publications and the forms and schedules you will need are available from the IRS. You can download them at IRS.gov. Also see <u>How To Get Tax Help</u>, later, for other ways to get them (as well as information on receiving IRS assistance in completing the forms).

You can download the complete text of most U.S. tax treaties at IRS.gov. Go to IRS.gov, enter "tax treaties" in the search box at the top of the page, and click on *United States Income Tax Treaties - A to Z*. Technical explanations for many of those treaties are also available at that site.

### Resident Alien or Nonresident Alien

If you are not a citizen of the United States, specific rules apply to determine if you are a resident alien or a nonresident alien for tax purposes. Generally, you are considered a resident alien if you meet either the green card test or the substantial presence test for 2022. (These tests are explained in <u>Green Card Test</u> and <u>Substantial Presence Test</u>, later.) Even if you do not meet either of these tests, you may be able to choose to be treated as a U.S. resident for part of 2022. See *First-Year Choice* in chapter 1 of Pub. 519 for details.

Generally, you are considered a nonresident alien for the year if you are not a U.S. resident under either of these tests. However, see <u>Dual-Resident Taxpayer</u>, later, if you are a resident of the United States under these tests but are eligible to claim benefits as a resident of a foreign country under a U.S. income tax treaty.

For more details on resident and nonresident status, the tests for residence, and the exceptions to them, see chapter 1 of Pub. 519.

### **Green Card Test**

You are a resident for tax purposes if you were a lawful permanent resident (immigrant) of the United States at any time during 2022. (Also see <u>Dual-Status Taxpayers</u>, later.) In most cases, you are a lawful permanent resident if the USCIS (or its predecessor organization, INS) has issued you a Form I-551, Permanent Resident Card, also known as a green card.

You continue to have resident status under this test unless the status is taken away from you or is administratively or judicially determined to have been abandoned.

An administrative or judicial determination of abandonment of resident status may be initiated by you, the USCIS, or a U.S. consular officer.

Your resident status is considered to have been taken away from you if the U.S. Government issues you a final administrative or judicial order of exclusion or deportation. When your resident alien status is considered to have been administratively or judicially determined to be abandoned depends on who initiates the determination.

If the USCIS or U.S. consular officer initiates this determination, your resident status will be considered to be abandoned when the final administrative order of abandonment is issued. If you initiate the determination, your resident status is considered to be abandoned when you file either of the following documents—along with your Form I–551 with the USCIS or a U.S. consular officer.

• USCIS Form I-407 (Record of Abandonment of Lawful Permanent Resident Status).

• A letter stating your intent to abandon your resident status.

When filing by mail, you must send your filing by certified mail, return receipt requested (or the foreign equivalent), and keep a copy and proof that it was mailed and received.

Until you have proof your letter was received, you remain a resident for tax purposes even if the USCIS would not recognize the validity of your green card because it is more than 10 years old or because you have been absent from the United States for a period of time.

For more details, see *Green Card Test* in chapter 1 of Pub. 519. Also see <u>USCIS.gov/i-407</u>.

#### **Substantial Presence Test**

You are considered a U.S. resident if you meet the substantial presence test for 2022. You meet this test if you were physically present in the United States for at least:

1. 31 days during 2022; and

2. 183 testing days during the 3-year period of 2022, 2021, and 2020, as calculated using the following chart.

(a) Year	(b) Days of physical presence	(c) Multiplier	(d) Testing days (multiply (b) times (c))
2022		1.000	
2021		0.333	
2020		0.167	
Total testing days (add column (d))			

Generally, you are treated as present in the United States on any day that you are physically present in the country at any time during the day. However, there are exceptions to this rule. In general, do not count the following as days of presence in the United States for the substantial presence test.

1. Days you commute to work in the United States from a residence in Canada or Mexico if you regularly commute from Canada or Mexico.

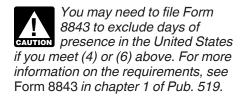
2. Days you are in the United States for less than 24 hours when you are in transit between two places outside the United States.

3. Days you were temporarily in the United States as a regular crew member of a foreign vessel engaged in transportation between the United States and a foreign country or a possession of the United States unless you otherwise engaged in trade or business on such day.

4. Days you intend, but are unable, to leave the United States because of a medical condition that arose while you were in the United States.

5. Days you are in the United States under a NATO visa as a member of a force or civilian component to NATO. However, this exception does not apply to an immediate family member who is present in the United States under a NATO visa. A dependent family member must count every day of presence for purposes of the substantial presence test.

6. Days you are an <u>exempt</u> individual (defined next).



**Exempt individual.** For purposes of the substantial presence test, an exempt individual is anyone in one of the following categories.

• An individual temporarily present in the United States as a foreign government-related individual under an "A" or "G" visa, other than individuals holding "A-3" or "G-5" class visas.

• A teacher or trainee who is temporarily present under a "J" or "Q" visa, who substantially complies with the requirements of the visa.

• A student who is temporarily present under an "F," "J," "M," or "Q" visa, who substantially complies with the requirements of the visa.

• A professional athlete who is temporarily in the United States to compete in a charitable sports event.

**Note.** Alien individuals with "Q" visas are treated as students, teachers, or trainees and, as such, are exempt individuals for purposes of the substantial presence test if they otherwise qualify. "Q" visas are issued to aliens participating in certain international cultural exchange programs.

See chapter 1 of Pub. 519 for more details regarding exempt individuals and days of presence in the United States for the substantial presence test.



You cannot be an exempt individual indefinitely.

**EXITEN** Generally, you will not be an exempt individual as a teacher or trainee in 2022 if you were exempt as a teacher, trainee, or student for any part of 2 of the preceding 6 years. You will not be an exempt individual as a student in 2022 if you were exempt as a teacher, trainee, or student for any part of more than 5 calendar years. However, there are exceptions to these limits. See Substantial Presence Test in chapter 1 of Pub. 519 for more information.

### Closer Connection to Foreign Country

Even though you would otherwise meet the substantial presence test, you can be treated as a nonresident alien if you:

• Were present in the United States for fewer than 183 days during 2022,

- Establish that during 2022 you had
- a tax home in a foreign country, and

• Establish that during 2022 you had a closer connection to one foreign country in which you had a tax home than to the United States unless you had a closer connection to two foreign countries.

You are not eligible for the closer connection exception if you have an application pending for adjustment of status to that of a lawful permanent resident or if you have applied, or have taken steps to apply, for lawful permanent residence. See chapter 1 of Pub. 519 for more information.

You must file a fully completed Form 8840 with the IRS to claim the closer connection exception. See *Form 8840* in chapter 1 of Pub. 519. Each spouse must file a separate Form 8840 to claim the closer connection exception.

### **Dual-Resident Taxpayer**

You are a dual-resident taxpayer if you are a resident of both the United States and a foreign country under each country's tax laws. If the income tax treaty between the United States and that foreign country contains a provision for resolving conflicting claims of residence (often referred to as "tie-breaker" rules), and you determine that you are a resident of the foreign country under that provision, you can be treated as a nonresident of the United States for purposes of figuring out your income tax liability if you file a Form 1040-NR and attach a Form 8833, **Treaty-Based Return Position** Disclosure Under Section 6114 or 7701(b). A dual-resident taxpayer may also be eligible for U.S. competent authority assistance. See Rev. Proc. 2015-40, 2015-35 I.R.B. 236, available at IRS.gov/irb/ 2015-35 IRB#RP-2015-40 or its successor. You can download the complete text of most U.S. tax treaties at IRS.gov. Go to IRS.gov, enter "tax

treaties" in the search box at the top of the page, and click on *United States Income Tax Treaties - A to Z*. Technical explanations for many of those treaties are also available at that site.

### When and Where Should You File?

Individuals. If you were an employee and received wages subject to U.S. income tax withholding, file Form 1040-NR by the 15th day of the 4th month after your tax year ends. A return for the 2022 calendar year is due by **April 18, 2023**.

If you file after this date, you may have to pay interest and penalties. See <u>Interest and Penalties</u>, later.

If you did not receive wages as an employee subject to U.S. income tax withholding, file Form 1040-NR by the 15th day of the 6th month after your tax year ends. A return for the 2022 calendar year is due by June 15, 2023.

**Estates and trusts.** If you file for a nonresident alien estate or trust that has an office in the United States, file the return by the 15th day of the 4th month after the tax year ends. If you file for a nonresident alien estate or trust that does not have an office in the United States, file the return by the 15th day of the 6th month after the tax year ends.

**Note.** If the due date for filing falls on a Saturday, Sunday, or legal holiday, file by the next business day.

If you were serving in, or in support of, the U.S. Armed Forces in a designated combat zone or contingency operation, you may be able to file later. See Pub. 3 for details.

If you *e-file* your return, there is no need to mail it. However, if you choose to mail it instead, filing instructions and addresses are at the end of these instructions.

Where To File next provides the current address for mailing your return. Use these addresses for Forms 1040-NR filed in 2023. The address for returns filed after 2023 may be different. See <u>IRS.gov/</u> <u>Form1040NR</u> for any updates.

### Where To File

*E-file.* If you *e-file* your return, there is no need to mail it. See <u>You can</u> <u>electronically file (e-file) your Form</u> <u>1040-NR</u>, earlier, or IRS.gov for more information. However, if you choose to mail it, filing instructions and addresses are below.

**Individuals.** If you are not enclosing a payment, mail Form 1040-NR to:

Department of the Treasury Internal Revenue Service Austin, TX 73301-0215 U.S.A.

If enclosing a payment, mail Form 1040-NR to:

Internal Revenue Service P.O. Box 1303 Charlotte, NC 28201-1303 U.S.A.

**Estates and trusts.** If you are not enclosing a payment, mail Form 1040-NR to:

Department of the Treasury Internal Revenue Service Kansas City, MO 64999 U.S.A.

If enclosing a payment, mail Form 1040-NR to:

Internal Revenue Service P.O. Box 1303 Charlotte, NC 28201-1303 U.S.A.

What if you cannot file on time? See What if You Can't File on Time? in the Instructions for Form 1040.

### **Private Delivery Services**

See *Private Delivery Services* in the Instructions for Form 1040 for details on private delivery services.

**Exception.** Do not use the mailing addresses in those instructions. Use the mailing addresses in <u>Where To</u> <u>File</u>, earlier.

## Election To Be Taxed as a Resident Alien

You can elect to be taxed as a U.S. resident for the whole year if all of the following apply.

• You were married.

• Your spouse was a U.S. citizen or resident alien on the last day of the tax year.

• You file a joint return for the year of the election using Form 1040 or 1040-SR.

To make this election, you must attach the statement described in *Nonresident Spouse Treated as a Resident* in chapter 1 of Pub. 519 to your return. Do not use Form 1040-NR.

If you make the election to be treated as a resident alien, your worldwide income for the whole year must be included on a Form 1040 or 1040-SR and will be taxed under U.S. tax laws. You must agree to keep the records, books, and other information needed to figure the tax. You must file a joint return for the year 2022 if 2022 is the year in which you made the election. If you made the election in an earlier year, you can file a joint return or separate return for 2022. You must include your worldwide income for the whole year whether you file a joint or separate return. See Nonresident Spouse Treated as a Resident in chapter 1 of Pub. 519.

If you make this election, you may forfeit the right to claim benefits otherwise available under a U.S. tax treaty. For more information about the benefits that might otherwise be available, see the specific treaty.

### **Dual-Status Taxpayers**

If you elect to be taxed as a resident alien (discussed in Election To Be Taxed as a Resident Alien, earlier), the special instructions and restrictions discussed here do not apply.

### **Dual-Status Year**

A dual-status year is one in which you change status between nonresident and resident alien. Different U.S. income tax rules apply to each status.

Most dual-status years are the years of arrival or departure. Before you arrive in the United States, you are a nonresident alien. After you arrive, you may or may not be a resident, depending on the circumstances.

If you become a U.S. resident, you stay a resident until you leave the

United States or are no longer a lawful permanent resident of the United States. You may become a nonresident alien when you leave if you meet both of the following conditions.

• After leaving (or after your last day of lawful permanent residency if you met the <u>green card test</u>, defined earlier) and for the remainder of the calendar year of your departure, you have a closer connection to a foreign country than to the United States.

• During the next calendar year, you are not a U.S. resident under either the green card test or the substantial presence test, defined earlier.

See chapter 1 of Pub. 519 for more information.

### What and Where To File for a Dual-Status Year

If you were a U.S. resident on the last day of the tax year, file Form 1040 or 1040-SR. Enter "Dual-Status Return" across the top and attach a statement showing your income for the part of the year you were a nonresident. You can use Form 1040-NR as the statement; enter "Dual-Status Statement" across the top. Do not sign the Form 1040-NR. If you are not enclosing a payment, mail your return and statement to:

> Department of the Treasury Internal Revenue Service Austin, TX 73301-0215 U.S.A.

If enclosing a payment, mail your return to:

Internal Revenue Service P.O. Box 1303 Charlotte, NC 28201-1303 U.S.A.

If you were a nonresident on the last day of the tax year, file Form 1040-NR. Enter "Dual-Status Return" across the top and attach a statement showing your income for the part of the year you were a U.S. resident. You can use Form 1040 or 1040-SR as the statement; enter "Dual-Status Statement" across the top. Do not sign the Form 1040 or 1040-SR. If you are not enclosing a payment, mail your return and statement to: Department of the Treasury Internal Revenue Service Austin, TX 73301-0215 U.S.A.

If enclosing a payment, mail your return to:

Internal Revenue Service P.O. Box 1303 Charlotte, NC 28201-1303 U.S.A.

**Statements.** Any statement you file with your return must show your name, address, and identifying number (defined in *Identifying Number*, later).

Former U.S. long-term residents are required to file Form 8854, Initial and Annual Expatriation Information Statement, with their dual-status return for the last year of U.S. residency. To determine if you are a former U.S. long-term resident, see *Expatriation Tax* in chapter 4 of Pub. 519.

### Income Subject to Tax for Dual-Status Year

As a dual-status taxpayer not filing a joint return, you are taxed on income from all sources for the part of the year you were a resident alien. Generally, you are taxed on income only from U.S. sources for the part of the year you were a nonresident alien. However, all income effectively connected with the conduct of a trade or business in the United States is taxable.

Income you received as a dual-status taxpayer from sources outside the United States while a resident alien is taxable even if you became a nonresident alien after receiving it and before the close of the tax year. Conversely, income you received from sources outside the United States while a nonresident alien is not taxable in most cases even if you became a resident alien after receiving it and before the close of the tax year. Income from U.S. sources is generally taxable whether you received it while a nonresident alien or a resident alien (unless specifically exempt under the Internal Revenue Code or a tax treaty provision).

### Restrictions for Dual-Status Taxpayers

**Standard deduction.** You cannot take the standard deduction even for the part of the year you were a resident alien.

**Head of household.** You cannot use the Head of household Tax Table column or Section D of the Tax Computation Worksheet in the Instructions for Form 1040.

**Joint return.** You cannot file a joint return unless you elect to be taxed as a resident alien (see <u>Election To Be</u> <u>Taxed as a Resident Alien</u>, earlier) instead of a dual-status taxpayer.

Tax rates. If you were married and a nonresident of the United States for all or part of the tax year and you do not make the election discussed earlier to be taxed as a resident alien, you must use the Married filing separately column in the Tax Table or Section C of the Tax Computation Worksheet in the Instructions for Form 1040 to figure your tax on income effectively connected with a U.S. trade or business. If you were married, you cannot use the Single Tax Table column or Section A of the Tax Computation Worksheet in the Instructions for Form 1040. But see Married Filing Separately, later, for an exception.

**Tax credits.** You cannot take the earned income credit, the credit for the elderly or disabled, or any education credit unless you elect to be taxed as a resident alien (see *Election To Be Taxed as a Resident Alien*, earlier) instead of a dual-status taxpayer.

See chapter 6 of Pub. 519 for information on other credits.

### How To Figure Tax for a Dual-Status Year

When you figure your U.S. tax for a dual-status year, you are subject to different rules for the part of the year you were a resident and the part of the year you were a nonresident.

All income for the period of residence and all income that is effectively connected with a trade or business in the United States for the period of nonresidence, after allowable deductions, is combined and taxed at the same rates that apply to U.S. citizens and residents. For the period of residence, allowable deductions include all deductions on Schedule A (Form 1040), including medical expenses, real property taxes, and certain interest.

**Note.** Schedule A (Form 1040) is not the same as Schedule A (Form 1040-NR).

See the Instructions for Schedule A (Form 1040). Those instructions are **not** the same as the Instructions for Schedule A (Form 1040-NR), which appear later in these instructions.

Income that is not effectively connected with a trade or business in the United States for the period of nonresidence is subject to the flat 30% rate or lower treaty rate. No deductions are allowed against this income.

If you were a resident alien on the last day of the tax year and you are filing Form 1040 or 1040-SR, include the tax on the noneffectively connected income on Schedule 2 (Form 1040), line 170.

If you are filing Form 1040-NR, enter the tax from the Tax Table, Tax Computation Worksheet, Qualified Dividends and Capital Gain Tax Worksheet, Schedule D Tax Worksheet, Schedule D Tax Worksheet, Schedule J (Form 1040), or Form 8615 on Form 1040-NR, line 16; and the tax on the noneffectively connected income on Form 1040-NR, line 23a. Include any net investment income tax from Form 8960 for the part of the year you were a U.S. resident on Schedule 2 (Form 1040), line 12. See Form 8960 and its instructions for more details.

**Credit for taxes paid.** You are allowed a credit against your U.S. income tax liability for certain taxes you paid, or are considered to have paid, or that were withheld from your income. These include the following.

1. Tax withheld from wages earned in the United States and taxes withheld at the source from various items of income from U.S. sources other than wages. This includes U.S. tax withheld on dispositions of U.S. real property interests.

• When filing Form 1040 or 1040-SR, show the total tax withheld on Form 1040 or 1040-SR, line 25d. Enter amounts from the attached statement (Form 1040-NR, lines 25d through 25g) in the column to the right of line 25d on Form 1040 or 1040-SR, and identify and include them in the amount on line 25d on Form 1040 or 1040-SR.

• When filing Form 1040-NR, show the total tax withheld on Form 1040-NR, lines 25d through 25g. Enter the amount from the attached statement (Form 1040 or 1040-SR, line 25d) in the column to the right of line 25d on Form 1040-NR, and identify and include it in the amount on line 25d on Form 1040-NR.

2. Estimated tax paid with Form 1040-ES or Form 1040-ES (NR).

3. Tax paid with Form 1040-C at the time of departure from the United States. When filing Form 1040 or 1040-SR, include the tax paid with Form 1040-C with the total payments on line 33 on Form 1040 or 1040-SR. Identify the payment in the area to the left of the entry.

# How To Report Income on Form 1040-NR

### **Community Income**

If either you or your spouse (or both you and your spouse) was a nonresident alien at any time during the tax year and you had community income during the year, treat the community income according to the applicable community property laws except as follows.

• Earned income of a spouse, other than trade or business income or partnership distributive share income. The spouse whose services produced the income must report it on his or her separate return.

• Trade or business income, other than partnership distributive share income. Treat this income as received by the spouse carrying on the trade or business and report it on that spouse's return.

• Partnership distributive share income (or loss). Treat this income (or loss) as received by the spouse who is the partner and report it on that spouse's return.

• Income derived from the separate property of one spouse that is not earned income, trade or business income, or partnership distributive share income. The spouse with the separate property must report this income on his or her separate return.

Use Form 8958, Allocation of Tax Amounts Between Certain Individuals in Community Property States, to figure the portion of the income allocated to you. Attach your completed Form 8958 to your tax return. See Pub. 555, Community Property, for more details.

#### **Kinds of Income**

You must divide your income for the tax year into the following three categories.

1. Income effectively connected with a U.S. trade or business. This income is taxed at the same rates that apply to U.S. citizens and residents. Report this income on page 1 of Form 1040-NR. Pub. 519 describes this income in greater detail.

2. U.S. income not effectively connected with a U.S. trade or business. This income is taxed at 30% unless a treaty between your country of residence (as defined under the treaty) and the United States has set a lower rate that applies to you. Report this income on Schedule NEC (Form 1040-NR). Pub. 519 describes this income in greater detail.

**Note.** Use line 23c to report the 4% tax on U.S. source gross transportation income.

3. Income exempt from U.S. tax. If the income is exempt from tax by treaty, complete item L of Schedule OI (Form 1040-NR) and line 1k on page 1 of Form 1040-NR.

**Digital assets.** See *Digital Assets* in the Instructions for Form 1040.

**Income from a sharing (or gig) economy activity.** If you use one of the many online platforms available to provide goods and services, you may be involved in what is known as the sharing (or gig) economy. If you receive income from a sharing (or gig) economy activity, it is generally taxable even if you do not receive a Form 1099-MISC, Miscellaneous Information; Form W-2, Wage and Tax Statement; or some other income statement. To learn more about this income, go to *IRS.gov/Gig*.

### Dispositions of U.S. Real Property Interests

Gain or loss on the disposition of a U.S. real property interest (see Pub. 519 for definition) is taxed as if the gain or loss were effectively

connected with the conduct of a U.S. trade or business.

Report gains and losses on the disposition of U.S. real property interests on Schedule D (Form 1040) and Form 1040-NR, line 7. Also, net gains may be subject to the alternative minimum tax. See <u>Line 1</u> under *Instructions for Schedule 2*, later. See *Real Property Gain or Loss* in chapter 4 of Pub. 519 for more information.

### Income You Can Elect To Treat as Effectively Connected With a U.S. Trade or Business

You can elect to treat some items of income as effectively connected with a U.S. trade or business. The election applies to all income from real property located in the United States and held for the production of income and to all income from any interest in such property. This includes:

• Gains from the sale or exchange of such property or an interest therein, but see the *Tip* below;

• Gains on the disposal of timber, coal, or iron ore with a retained economic interest;

· Rents from real estate; or

• Rents and royalties from mines, oil or gas wells, or other natural resources.

You do not need to make an election to treat gain from the disposition of a U.S. real property interest as effectively connected income. Dispositions of U.S. real property interests are automatically treated as effectively connected income. See Dispositions of U.S. Real Property Interests, earlier.

To make the election, attach a statement to your return for the year of the election. Include the following items in your statement.

1. That you are making the election.

2. A complete list of all of your real property, or any interest in real property, located in the United States (including location). Give the legal identification of U.S. timber, coal, or iron ore in which you have an interest.

3. The extent of your ownership in the real property.

4. A description of any substantial improvements to the property.

5. Your income from the property.

6. The dates you owned the property.

7. Whether the election is under section 871(d) or a tax treaty.

8. Details of any previous elections and revocations of the real property election.

**Note.** Once made, the section 871 election will remain in effect until revoked with the consent of the Commissioner. A new section 871 election may not be made until after the 5th year in which the revocation occurs.

### Foreign Income Taxed by the United States

You may be required to report some income from foreign sources on your U.S. return if the income is effectively connected with a U.S. trade or business. For this foreign income to be treated as effectively connected with a U.S. trade or business, you must have an office or other fixed place of business in the United States to which the income can be attributed. For more information, including a list of the types of foreign source income that must be treated as effectively connected with a U.S. trade or business, see chapter 4 of Pub. 519.

### Special Rules for Former U.S. Citizens and Former U.S. Long-Term Residents (Expatriates)

The expatriation tax provisions apply to certain U.S. citizens who have lost their citizenship and long-term residents who have ended their residency. You are a former U.S. long-term resident if you were a lawful permanent resident of the United States (green card holder) in at least 8 of the last 15 tax years ending with the year your residency ends.

For more information on the expatriation tax provisions, see *Expatriation Tax* in chapter 4 of Pub. 519; the Instructions for Form 8854; and Notice 2009-85 (for expatriation after June 16, 2008), 2009-45 I.R.B. 598, available at *IRS.gov/irb/*2009-45 *IRB*#NOT-2009-85.

### Line Instructions for Form 1040-NR



For 2022, there are three important features of these line instructions.

• You need the 2022 Instructions for Form 1040. Throughout these line instructions, you will be referred to those instructions for guidance. Exceptions are listed where applicable.

• Some of the lines on Form 1040-NR have changed. See 2022 Form 1040-NR. See also the line instructions for Form 1040-NR later.

• Some of the lines on Schedule 1 (Form 1040), Schedule 2 (Form 1040), and Schedule 3 (Form 1040) have changed. See those schedules. See also the instructions for those schedules following the line instructions for Form 1040-NR later.

### **Filing Status**

The amount of your tax depends on your filing status. Before you decide which box to check, read the following explanations.

Remember to provide your country of residency, or that you are a U.S. national, on Schedule OI (Form 1040-NR), item A or B, as applicable. Certain tax benefits, such as the child tax credit and the credit for other dependents, are only available to residents of Canada and Mexico and to U.S. nationals, and, to a limited extent, to residents of South Korea and India.

**U.S. national.** A U.S. national is an individual who, although not a U.S. citizen, owes his or her allegiance to the United States. U.S. nationals include American Samoans and Northern Mariana Islanders who chose to become U.S. nationals instead of U.S. citizens.

### Single

See *Single* in the Instructions for Form 1040 for details on the Single filing status.

### **Married Filing Separately**

Your filing status is Married filing separately if you are married, even if you are not separated.

**Exception.** Married persons who live apart: Some married nonresident

aliens who have a child and who do not live with their spouse can file as single. If you meet all five of the following tests and you are a married resident of Canada or Mexico, you are a married U.S. national. vou are a married resident of South Korea, or vou are a married student or business apprentice eligible for the benefits of Article 21(2) of the United States-India Income Tax Treaty, check the box for the Single filing status at the top of page 1 of Form 1040-NR. On Schedule OI, enter your country of residency (item B) or, if applicable, that you are a U.S. national (item A).

1. You file a separate return from your spouse.

2. You paid over half the cost of keeping up your home for 2022.

3. You lived apart from your spouse for the last 6 months of 2022. Temporary absences for special circumstances, such as for business, medical care, school, or military service, count as time lived in the home.

4. Your home was the main home of your child, stepchild, or foster child for more than half of 2022. Temporary absences by you or the child for special circumstances, such as school, vacation, business, or medical care, count as time the child lived in the home. If the child was born or died in 2022, you can still file as single as long as the home was that child's main home for more than half of the part of the year he or she was alive in 2022.

5. You could have claimed the child as a dependent or could claim the child except that the child's other parent claims him or her as a dependent under the rules for children of divorced or separated parents. See Form 8332, Release/Revocation of Release of Claim to Exemption for Child by Custodial Parent.

**Adopted child.** An adopted child is always treated as your own child. An adopted child includes a child lawfully placed with you for legal adoption.

**Foster child.** A foster child is any child placed with you by an authorized placement agency or by judgment, decree, or other order of any court of competent jurisdiction.

### **Qualifying Surviving Spouse**

See *Qualifying Surviving Spouse* in the Instructions for Form 1040 for details on the Qualifying surviving spouse filing status.

**Exception.** You cannot check the "Qualifying surviving spouse" box for 2022, unless you also satisfy the two criteria below.

1. For 2022, you were a resident of Canada, Mexico, or South Korea, or were a U.S. national; or you were a student or business apprentice from India eligible for the benefits of Article 21(2) of the United States–India Income Tax Treaty.

2. You were a resident alien or U.S. citizen the year your spouse died. This refers to your actual status, not the election that some nonresident aliens can make to be taxed as U.S. residents.

### Estate

Your filing status is "Estate" if you are a personal representative filing a tax return on behalf of a deceased individual who would have had to file a Form 1040-NR. For more information, see Pub. 559, Survivors, Executors, and Administrators.

### Trust

Your filing status is "Trust" if you are filing a tax return on behalf of a foreign trust that must pay U.S. tax on certain U.S.-sourced income or income effectively connected to a U.S. trade or business. For more information, see Pub. 519, U.S. Tax Guide for Aliens.

### Name and Address

### Individuals

Enter your name, street address, city or town, and country on the appropriate lines. Include an apartment number after the street address, if applicable.

### **Estates and Trusts**

Enter the name of the estate or trust. You must include different information for estates and trusts that are engaged in a trade or business in the United States.

Not engaged in a trade or business. Attach a statement to Form 1040-NR with your name, title, address, and the names and

addresses of any U.S. grantors and beneficiaries.

Engaged in a trade or business in the United States. Attach a statement to Form 1040-NR with your name, title, address, and the names and addresses of all beneficiaries.

### Name Change

See *Name Change* in the Instructions for Form 1040 if your name has changed.

### **Address Change**

See Address Change in the Instructions for Form 1040 if your address has changed.

### P.O. Box

See *P.O. Box* in the Instructions for Form 1040 for information on P.O. boxes.

### **Foreign Address**

See *Foreign Address* in the Instructions for Form 1040 if you have a foreign address.

### Death of a Taxpayer

See *Death of a Taxpayer* under *General Information* in the Instructions for Form 1040 if you are filing a return for a deceased taxpayer.

### **Identifying Number**

### Social Security Number (SSN)

See *Social Security Number (SSN)* in the Instructions for Form 1040 for information on SSNs.

Exception. When you bring your
Form SS-5 to your local SSA office:
If you are an F-1 or M-1 student, you must also show your Form I-20; or
If you are a J-1 exchange visitor, you must also show your Form DS-2019.

### IRS Individual Taxpayer Identification Numbers (ITINs)

See IRS Individual Taxpayer Identification Numbers (ITINs) for Aliens in the Instructions for Form 1040 for details on ITINs.

### Employer Identification Number (EIN)

If you are filing Form 1040-NR for an estate or trust, enter the EIN of the estate or trust. If the entity does not have an EIN, you must apply for one. For details on how to get an EIN, see Form SS-4, Application for Employer Identification Number, and its instructions, which are available at IRS.gov. Enter "SS-4" in the search box. For more details, see <u>IRS.gov/</u> <u>Businesses/Small-Businesses-Self-</u> <u>Employed/How-To-Apply-for-an-EIN</u>.

### **Digital Assets**

See *Digital Assets* in the Instructions for Form 1040 for details on digital assets.

### Dependents

See Dependents, Qualifying Child for Child Tax Credit, and Credit for Other Dependents under Who Qualifies as Your Dependent in the Instructions for Form 1040 for details on dependents.

**Exception.** Only U.S. nationals and residents of Canada and Mexico can claim a dependent on the same terms as U.S. citizens. Residents of South Korea and students or business apprentices from India who are eligible for the benefits of Article 21(2) of the United States–India Income Tax Treaty may claim dependents on the more limited terms described in chapter 5 of Pub. 519. No other person filing a Form 1040-NR can claim a qualifying dependent.

# Rounding Off to Whole Dollars

See *Rounding Off to Whole Dollars* in the Instructions for Form 1040.

### Income Effectively Connected With U.S. Trade or Business

The instructions for this section assume you have decided that the income involved is effectively connected with a U.S. trade or business in which you were engaged. The tax status of income also depends on its source. Under some circumstances, items of income from foreign sources are treated as effectively connected with a U.S. trade or business. Other items are reportable as effectively connected or not effectively connected with a U.S. trade or business, depending on how you elect to treat them. See chapter 4 of Pub. 519.

### Line 1a—Total Amount From Form(s) W-2, Box 1

See Line 1a—Total Amount From Form(s) W-2, Box 1, in the

Instructions for Form 1040 for the types of income includible on line 1a of Form 1040-NR.

Exception. Enter on line 1a of Form 1040-NR only the wages, salaries, tips, and other compensation reported in box 1 of Form(s) W-2 effectively connected with a U.S. trade or business. Only U.S. source income is included on line 1a as effectively connected wages. Do not include any income on line 1a of Form 1040-NR that is not treated as effectively connected to a U.S. trade or business even if it is listed in *Line 1a* of the Instructions for Form 1040.



If you received scholarship or fellowship grants that were not reported to you on Form W-2, you will now report these

amounts on Schedule 1, line 8r. See the instructions for Schedule 1, line 8r. later.

#### Amounts Exempt Under a Treaty

Wages, salaries, tips, and other compensation that you claim are exempt from U.S. tax under an income tax treaty should not be reported on line 1a. Instead, include these amounts on line 1k and complete item L of Schedule OI (Form 1040-NR). Generally, if you submitted a properly completed Form 8233, Exemption From Withholding on Compensation for Independent (and Certain Dependent) Personal Services of a Nonresident Alien Individual, to claim an exemption from withholding based on a treaty, your employer would not have withheld tax on the exempt amount and would have reported the exempt amount on a Form 1042-S and not in box 1 of Form W-2. However, if you did not submit a Form 8233 to your employer or if you submitted a Form 8233 to your employer but your employer withheld tax on the exempt amount because it could not readily determine your eligibility for the exemption, you can claim the exemption on Form 1040-NR by reducing your line 1a wages by the exempt amount. You will need to complete item L on Schedule OI (Form 1040-NR) and attach a statement to your return containing all information that would have otherwise been required on a Form 8233 to explain your eligibility

for the exemption. See the examples next.

*Example 1.* Jean is a citizen of France who came to the United States on an F-1 visa in 2021 for the primary purpose of studying at an accredited university. In 2022, Jean completed a paid summer internship with a U.S. company, Jean earned \$8,000 from this internship. Under Article 21 (Students and Trainees) of the income tax treaty with France, Jean can exempt up to \$5,000 of personal services income from U.S. tax. Jean submitted a valid Form 8233 to Jean's employer to claim an exemption from withholding for the portion of Jean's wages that is exempt under the treaty. Jean received a Form 1042-S from Jean's employer showing the \$5,000 exempt amount and a Form W-2 showing \$3,000 of wages in box 1. On Jean's 2022 Form 1040-NR, Jean should report \$3,000 on line 1a, include \$5,000 on line 1k, and complete item L on Schedule OI (Form 1040-NR). Jean should attach both the Form W-2 and the Form 1042-S to Jean's return.

Example 2. The facts are the same as above except that Jean did not realize Jean was eligible for a \$5,000 exemption when Jean began work and did not submit a Form 8233 to Jean's employer claiming the exemption amount. All of Jean's wages from the internship were withheld upon and reported in box 1 on Jean's Form W-2. On Jean's Form 1040-NR, Jean should report \$3,000 on line 1a, include \$5,000 on line 1k, and complete item L on Schedule OI (Form 1040-NR). Jean should attach the Form W-2 to Jean's Form 1040-NR. Jean should also attach a statement to Jean's Form 1040-NR containing all information that would have otherwise been required on a Form 8233 to justify the exemption claimed.

### Services Performed Partly Within and Partly Outside the United States

If you performed services as an employee both inside and outside the United States, you must allocate your compensation between U.S. and non-U.S. sources.

Compensation (other than certain fringe benefits) is generally sourced on a time basis. To figure your U.S. source income, divide the number of days you performed labor or personal services within the United States by the total number of davs you performed labor or personal services within and outside the United States. Multiply the result by your total compensation (other than certain fringe benefits).

#### **Fringe Benefits**

Certain fringe benefits (such as housing and educational expenses) are sourced on a geographic basis. The source of the fringe benefit compensation is generally your principal place of work. The amount of the fringe benefit compensation must be reasonable and you must keep records that are adequate to support the fringe benefit compensation.

You may be able to use an TIP alternative method to determine the source of your compensation and/or fringe benefits if the alternative method more properly determines the source of the compensation.

For 2022, if your total compensation (including fringe benefits) is \$250,000 or more and you allocate your compensation using an alternative method, check the "Yes" boxes in item K of Schedule OI (Form 1040-NR). Also attach to Form 1040-NR a statement that contains the following information.

1. The specific compensation or the specific fringe benefit for which an alternative method is used.

2. For each such item, the alternative method used to allocate the source of the compensation.

3. For each such item, a computation showing how the alternative allocation was computed.

A comparison of the dollar amount of the compensation sourced within and outside the United States under both the alternative method and the time or geographical method for determining the source.

You must keep documentation showing why the alternative method more properly determines the source of the compensation.

#### **Missing or Incorrect Form W-2?**

See *Missing or Incorrect Form W-2?* in the Instructions for Form 1040 if you are missing a Form W-2 or have an incorrect Form W-2.

### Line 1b—Household Employee Wages Not Reported on Form(s) W-2

See Line 1b—Household Employee Wages Not Reported on Form(s) W-2 in the Instructions for Form 1040 for details on household employee wages not reported on Form(s) W-2.

### Line 1c—Tip Income Not Reported on Line 1a

See Line 1c—Tip Income Not Reported on Line 1a in the Instructions for Form 1040 for details on tip income not reported on line 1a.

### Line 1d—Medicaid Waiver Payments Not Reported on Form(s) W-2, Box 1

See Line 1d—Medicaid Waiver Payments Not Reported on Form(s) W-2, Box 1 in the Instructions for Form 1040 for details on certain Medicaid waiver payments.

### Line 1e—Taxable Dependent Care Benefits From Form 2441, Line 26

See Line 1e—Taxable Dependent Care Benefits From Form 2441, Line 26, in the Instructions for Form 1040 for details on taxable dependent care benefits from Form 2441, line 26.

### Line 1f—Employer-Provided Adoption Benefits From Form 8839, Line 29

See Line 1f—Employer-Provided Adoption Benefits From Form 8839, Line 29, in the Instructions for Form 1040 for details on employer-provided adoption benefits from Form 8839, line 29.

### Line 1g—Wages From Form 8919, Line 6

Enter the total of your wages from Form 8919, line 6.

#### Line 1h—Other Earned Income

See *Line 1h—Other Earned Income* in the Instructions for Form 1040 for details on other earned income.

### Line 1k—Treaty-Exempt Income

Report on line 1k the total of all your income that is exempt from tax by an income tax treaty, including both effectively connected income and not effectively connected income. Do **not** include this exempt income on any other line of Form 1040-NR. You must also complete item <u>L</u> of Schedule OI (Form 1040-NR) to report income that is exempt from U.S. tax.

Attach any Form 1042-S you received for treaty-exempt income. If required, attach Form 8833. See <u>Treaty-based return position</u> <u>disclosure</u>, later.

### Line 2a—Tax-Exempt Interest

See *Line 2a—Tax-Exempt Interest* in the Instructions for Form 1040 for details on tax-exempt interest.

**Exception 1.** The interest will not be includible on line 2a of Form 1040-NR unless it is effectively connected with a trade or business. If the interest was not effectively connected with a U.S. trade or business and was U.S. source, report it on Schedule NEC (Form 1040-NR), line 2a, 2b, or 2c.

**Exception 2.** Do **not** include interest from a U.S. bank, savings and loan association, credit union, or similar institution (or from certain deposits with U.S. insurance companies) that is exempt from tax under a tax treaty or under section 871(i) because the interest is not effectively connected with a U.S. trade or business.

### Line 2b—Taxable Interest

See *Line 2b—Taxable Interest* in the Instructions for Form 1040.

**Exception 1.** Report on line 2b only your taxable interest income from assets effectively connected with a U.S. trade or business.

**Exception 2.** If you received interest not effectively connected with a U.S. trade or business, report it on Schedule NEC (Form 1040-NR) unless it is tax exempt under a treaty and the withholding agent did not withhold tax on the payment. If the interest is tax exempt under a treaty, include the tax-exempt amount on line 1k and complete item <u>L</u> of Schedule OI (Form 1040-NR). If the interest is tax exempt under a treaty but the withholding agent withheld tax, report the interest on Schedule NEC (Form 1040-NR), line 2. Use column d and show 0% for the appropriate rate of tax. You can download the complete text of most U.S. tax treaties at IRS.gov. Go to IRS.gov, enter "tax treaties" in the search box at the top of the page, and click on *United States Income Tax Treaties - A to Z*. Technical explanations for many of those treaties are also available at that site.

**Exception 3.** Do not include on line 2b interest from a U.S. bank, savings and loan association, credit union, or similar institution (or from certain deposits with U.S. insurance companies) that is exempt from tax under a tax treaty or under section 871(i) because the interest is not effectively connected with a U.S. trade or business.

#### Line 3a—Qualified Dividends

See *Line 3a—Qualified Dividends* in the Instructions for Form 1040 for details on gualified dividends.

**Exception.** Only report qualified dividends effectively connected with a trade or business on Form 1040-NR, line 3a. If the qualified dividends were not effectively connected with a U.S. trade or business and were U.S. source, report them on <u>Schedule NEC</u> (Form 1040-NR), line 1a, 1b, or 1c.

#### Line 3b—Ordinary Dividends

See *Line 3b—Ordinary Dividends* in the Instructions for Form 1040 for details on ordinary dividends.

**Exception.** Only report ordinary dividends effectively connected with a trade or business on Form 1040-NR, line 3b. If the ordinary dividends were not effectively connected with a U.S. trade or business and are U.S. source, report them on <u>Schedule NEC</u> (Form 1040-NR), line 1a, 1b, or 1c.

#### Lines 4a and 4b—IRA Distributions

See *Lines 4a and 4b—IRA Distributions* in the Instructions for Form 1040 for details on IRA distributions.

### Lines 5a and 5b—Pensions and Annuities

See *Lines 5a and 5b—Pensions and Annuities* in the Instructions for Form 1040 for details on pensions and annuities.

**Exception 1.** Only report pensions and annuities effectively connected with a trade or business on Form 1040-NR, lines 5a and 5b. If the pensions and annuities were not effectively connected with a U.S. trade or business and were U.S. source, report them on Schedule NEC (Form 1040-NR), line 7.

**Exception 2.** In addition to entering pension and annuity amounts from box 1 of Form 1099-R, you may also enter pension and annuity amounts from box 2 of Form 1042-S.

**Exception 3.** Attach Form 1042-S or 1099-R to Form 1040-NR if any federal income tax was withheld.

### Effectively Connected Pension Distributions

If you performed services in the United States, your income is generally effectively connected with a U.S. trade or business. (See section 864 for details and exceptions.)

If you worked in the United States after December 31, 1986, the part of each pension distribution that is attributable to the services you performed after 1986 is income that is effectively connected with a U.S. trade or business.

Example. You worked in the United States from January 1, 1980, through December 31, 1989 (10 years). You now receive monthly pension payments from your former U.S. employer's pension plan. 70% of each payment is attributable to services you performed during 1980 through 1986 (7 years) and 30% of each payment is attributable to services you performed during 1987 through 1989 (3 years). Include 30% of each pension payment in the total amount that you report on line 5a. Include 70% of each payment in the total amount that you report in the appropriate column on Schedule NEC (Form 1040-NR), line 7.

In most cases, the effectively connected pension distribution will be fully taxable in the United States, so you must include it on line 5b. However, in some situations, you can report a lower amount on line 5b. The most common situations are where: • All or a part of your pension payment is exempt from U.S. tax, • A part of your pension payment is attributable to after-tax contributions to the pension plan, or

• The payment is rolled over to another retirement plan.

See chapter 2 of Pub. 519; Pub. 575, Pension and Annuity Income; or Pub. 939, General Rule for Pensions and Annuities, for more information.

### Fully Taxable Pensions and Annuities

See Fully Taxable Pensions and Annuities under Lines 5a and 5b in the Instructions for Form 1040 for details.

**Exception.** On line 5b, include the total pension or annuity payments from box 2 of Form(s) 1042-S, if any, with the total of payments from box 1 of Form(s) 1099-R.

### Partially Taxable Pensions and Annuities

See Partially Taxable Pensions and Annuities under Lines 5a and 5b in the Instructions for Form 1040 for details.

**Exception 1.** On line 5a, include the total pension or annuity payments from box 2 of Form(s) 1042-S, if any, with the total of payments from box 1 of Form(s) 1099-R. If your Form 1042-S or Form 1099-R does not show the taxable amount, you must figure the taxable amount and include that amount on line 5b. If your annuity is paid under a qualified plan and your annuity starting date was after July 1, 1986, see <u>Simplified Method</u>, later.

**Exception 2.** If your annuity is paid under a nonqualified plan or paid under a qualified plan and your annuity starting date was before July 2, 1986, you must generally use the General Rule. If you are required to use the General Rule, you can ask the IRS to figure the taxable part for a \$1,000 fee. For more information about the General Rule, see Pub. 939.

If your Form 1099-R shows a taxable amount, you can include that amount on line 5b. But you may be able to report a lower taxable amount by using the General Rule or the Simplified Method. If you received Form 1042-S, you must figure the taxable part by using the General Rule or the Simplified Method.

#### **Simplified Method**

See *Simplified Method* under *Lines 5a and 5b* in the Instructions for Form 1040 for details on the Simplified Method.

### Simplified Method Worksheet—Lines 5a and 5b

See the Simplified Method Worksheet—Lines 5a and 5b in the Instructions for Form 1040.

**Exception 1.** On each line on which a Form 1099-R (or a Form 1099-R, box 1) total is entered, also include the totals from your Forms 1042-S (or Forms 1042-S, box 2).

**Exception 2.** Enter the amount on the same line of Form 1040-NR as you are directed to enter it on Form 1040 or 1040-SR.

#### **Lump-Sum Distributions**

See *Lump-Sum Distributions* under *Lines 5a and 5b* in the Instructions for Form 1040 for details on lump-sum distributions.

### Line 6—Reserved for Future Use

Leave line 6 blank.

### Line 7—Capital Gain or (Loss)

See *Line 7—Capital Gain or (Loss)* in the Instructions for Form 1040 for details on capital gain or loss.

**Exception.** Only report effectively connected capital gains or losses connected with a trade or business on Form 1040-NR, line 7. If the capital gains or losses were not effectively connected with a U.S. trade or business and were U.S. source, report them on Schedule NEC (Form 1040-NR), line 16.

### Line 12–Itemized Deductions or Standard Deduction

Enter the total itemized deductions, if any, from line 8 of Schedule A (Form 1040-NR). See the instructions for <u>Schedule A, line 8</u>, later, for more details.

Standard deduction for certain residents of India. Students or business apprentices may be able to take the standard deduction on Form 1040-NR, line 12, instead of their itemized deductions if they are eligible for benefits under Article 21(2) of the

United States-India Income Tax Treaty. They will enter, on Form 1040-NR, line 12, the standard deduction amount found for their filing status on Form 1040 or 1040-SR. See chapter 5 of Pub. 519 for details. Also see Standard Deduction under Line 12—Itemized Deductions or Standard Deduction in the Instructions for Form 1040. If they must use the Standard Deduction Worksheet for Dependents-Line 12 in the Instructions for Form 1040, they should enter the amount on the same line of Form 1040-NR as they are directed to enter it on Form 1040 or 1040-SR.

### Lines 13a, 13b, and 13c

### Line 13a—Qualified Business Income Deduction (Section 199A Deduction)

See Line 13—Qualified Business Income Deduction (Section 199A Deduction) in the Instructions for Form 1040 for details on the gualified business income deduction.

Exception. You must have income effectively connected with a U.S. trade or business.

#### Line 13b—Deduction for **Exemptions for Estates and Trusts** Only

A trust or estate can claim an exemption only to the extent of its income that is effectively connected with a U.S. trade or business.



You can't claim an exemption deduction in 2022 if you are CAUTION an individual.

Estates. Enter \$600 on line 13b.

Trusts. If you are filing for a trust whose governing instrument requires it to distribute all of its income currently, enter \$300 on line 13b.

If you are filing for a qualified disability trust (defined in section 642(b)(2)(C)(ii)), enter \$4,400 on line 13b.

If you are filing for any other trust, enter \$100 on line 13b.

### Line 16—Tax

See Line 16-Tax in the Instructions for Form 1040 for details on taxes includible on this line, and for whether you must use the Tax Table or the Tax Computation Worksheet in those instructions to figure your tax.

**Exception 1.** If you are filing for an estate or trust, use Tax Rate Schedule W, later, to figure the tax.

Exception 2. Do not include on line 16 any of the following that are listed in those instructions. They do not apply to persons filing Form 1040-NR.

 Tax due to making a section 962 election.

 Recapture of an education credit from Form 8863.

• Tax from Form 8621.

Any amounts due to section 965.

**Exception 3.** Do **not** use the Foreign Earned Income Tax Worksheet. You are not eligible for the foreign earned income exclusion, housing exclusion. or housing deduction on Form 2555.

Exception 4. The IRS will not figure the tax for you.

### Form 8615

See Form 8615 under Line 16-Tax in the Instructions for Form 1040 for details on Form 8615.

Exception 1. The child must have more than \$2,300 of unearned income that is effectively connected with a U.S. trade or business.

Exception 2. The Form 8615 must be filed for a child even if the child is a nonresident alien.

### Schedule D Tax Worksheet

See Schedule D Tax Worksheet under Line 16-Tax in the Instructions for Form 1040 for details on the worksheet.

### Qualified Dividends and Capital **Gain Tax Worksheet**

See Qualified Dividends and Capital Gain Tax Worksheet under Line 16—Tax in the Instructions for Form 1040 for details on the worksheet.

Exception 1. When applying the discussion, including the Qualified **Dividends and Capital Gain Tax** Worksheet, to Form 1040-NR, you will use the same lines of Form 1040-NR that are used for Form 1040 or 1040-SR.

Exception 2. The Form 2555 and its Foreign Earned Income Tax Worksheet discussions, including those in the Qualified Dividends and Capital Gain Tax Worksheet, do not apply to you. That form is not filed by persons filing Form 1040-NR.

Exception 3. Estates and trusts, when completing the Qualified Dividends and Capital Gain Tax Worksheet, must use Tax Rate Schedule W, later, instead of the Tax Table or the Tax Computation Worksheet in the Instructions for Form 1040.

### Schedule J (Form 1040)

See Schedule J under Line 16—Tax in the Instructions for Form 1040.

### Foreign Earned Income Tax Worksheet—Line 16

Do not use the Foreign Earned Income Tax Worksheet—Line 16 section under Line 16 in the Instructions for Form 1040. That worksheet is for persons filing Form 2555. Form 2555 is not filed by persons filing Form 1040-NR.

### Line 19—Child Tax Credit and **Credit for Other Dependents**

See Line 19—Child Tax Credit and Credit for Other Dependents in the Instructions for Form 1040 for details on the child tax credit and the credit for other dependents. Also, see the Instructions for Schedule 8812 (Form 1040).

**Exception.** To claim the child tax credit or the credit for other dependents on Form 1040-NR in full, you must be a U.S. national or a resident of Canada or Mexico. Residents of South Korea and India can claim the credits on Form 1040-NR to the extent described in Pub. 519. No other persons filing Form 1040-NR can claim the child tax credit or the credit for other dependents.

### Lines 23a Through 23d—Other Taxes

### Line 23c—Transportation Tax

Nonresident alien individuals are subject to a 4% tax on U.S. source gross transportation income that is not effectively connected with a U.S. trade or business. However, the term

"U.S. source gross transportation income" does not include any such income that is taxable in a possession of the United States under the provisions of the Internal Revenue Code as applied to that possession.

For purposes of this tax, transportation income will be treated as not effectively connected with the conduct of a trade or business in the United States unless:

1. You had a fixed place of business in the United States involved in the earning of transportation income, and

2. At least 90% of your U.S. source gross transportation income was attributable to regularly scheduled transportation. Or, in the case of income from the leasing of a vessel or aircraft, it was attributable to a fixed place of business in the United States. See chapter 4 of Pub. 519 for rules, definitions, and exceptions.

You may be exempt from this tax because of a treaty or an exchange of notes between the United States and the country of which you are a resident. If the country of which you are a resident does not impose tax on the shipping or aircraft income of U.S. persons, you may also be exempt from this tax. If you are exempt from the tax by treaty or exchange of notes, complete Form 8833 and attach it to this return. Also, complete item L of Schedule OI (Form 1040-NR) and include the amount on line 1k of Form 1040-NR. If you are exempt from the tax for any other reason, you must attach a statement to Form 1040-NR identifying your country of residence and the law and provisions under which you claim exemption from the tax.

If you owe this tax, you must attach a statement to your return that includes the information described in chapter 4 of Pub. 519.

### **Payments**

### Line 25—Federal Income Tax Withheld

### Line 25a—Form(s) W-2

See *Line 25a—Form(s) W-2* in the Instructions for Form 1040 for details.

#### Line 25b—Form(s) 1099

See *Line 25b—Form(s) 1099* in the Instructions for Form 1040 for details.

#### Line 25c—Other Forms

See *Line 25c—Other Forms* in the Instructions for Form 1040 for details.

**Exception.** Do not include tax withheld on Form 8805, Form 8288-A, and 1042-S on Form 1040-NR, line 25c. The taxes withheld on those forms are reported on Form 1040-NR, lines 25e, 25f, and 25g, respectively.

#### Line 25e—Form(s) 8805

Enter on line 25e any tax withheld by a partnership and shown on Form(s) 8805. Attach a copy of all Form(s) 8805 to the back of your return.

#### Line 25f—Form(s) 8288-A

Enter on line 25f any tax withheld under section 1445 (related to dispositions of U.S. real property interests) or under section 1446(f)(1) (related to dispositions of interests in partnerships engaged in the conduct of a trade or business in the United States) and shown on Form(s) 8288-A. Attach a copy of all Form(s) 8288-A to the front of your return.

### Line 25g—Form(s) 1042-S

Enter on line 25g the total amount shown as federal income tax withheld under chapter 3 or 4 on your Form(s) 1042-S. The withholding credit should be shown in box 10 of your Form(s) 1042-S. Attach Form(s) 1042-S to the front of your return.

Be sure to attach to the front of your return a copy of all Form(s) W-2, 1042-S, SSA-1042S, RRB-1042S, and 8288-A. Attach to the front of your return Form(s) 1099-R if tax was withheld. Be sure to attach to the back of your return Form(s) 8805. A foreign trust or estate must also attach to the back of Form 1040-NR copies of the Form(s) 8805 it must furnish to its beneficiaries with the Schedule(s) T completed. Refunds of taxes shown on Forms 8805, 8288-A, or 1042-S may be delayed for up to 6 months. See <u>Refund Information</u>, later.

### Line 26—2022 Estimated Tax Payments

See Line 26—2022 Estimated Tax Payments in the Instructions for Form 1040 for details on 2022 estimated tax payments.

**Exception.** Substitute "ITIN or SSN" every place SSN is mentioned. For the discussion in this section, you can use an ITIN as well as an SSN.

### Line 27—Reserved for Future Use

Leave line 27 blank. Do not follow the instructions in *Line 27—Earned Income Credit (EIC)* in the Instructions for Form 1040. The earned income credit (EIC) cannot be claimed by persons filing Form 1040-NR.

### Line 28—Additional Child Tax Credit

See Line 28—Additional Child Tax Credit in the Instructions for Form 1040 for details on the additional child tax credit.

**Exception.** To claim the additional child tax credit in full, you must be a U.S. national or a resident of Canada or Mexico. Residents of South Korea and India can claim the credits to the extent described in Pub. 519. No other persons filing Form 1040-NR can claim the additional child tax credit even if they otherwise meet the criteria for taking those credits.

### Line 29—Credit for Amount Paid With Form 1040-C

Enter any amount you paid with Form 1040-C for 2022. Do not follow the instructions in *Line 29—American Opportunity Credit*, in the Instructions for Form 1040. The American opportunity credit cannot be claimed by persons filing Form 1040-NR.

### Refund

### Line 34—Amount Overpaid

See *Line 34—Amount Overpaid* in the Instructions for Form 1040 for details on the amount overpaid.

**Exception.** The *Injured Spouse* discussion does not apply to you. A

person filing Form 1040-NR cannot file a joint return.

### Lines 35a Through 35e—Amount Refunded to You

See Lines 35a Through 35d—Amount Refunded to You in the Instructions for Form 1040 for details on what to report on lines 35a through 35d.

**Exception 1.** If you are having your refund (or part of it) directly deposited to a traditional IRA, Roth IRA, or SEP-IRA, you must establish the IRA at a **U.S.** bank or other financial institution in the United States before you request direct deposit.

**Exception 2.** If you request a refund of tax withheld on a Form 1042-S, Form 8805, or Form 8288-A, we may need additional time to process the refund. Allow up to 6 months for these refunds to be issued.

### Line 35e

If you want your refund mailed outside the United States to an address not listed on page 1 of Form 1040-NR, enter that address on line 35e. See *Foreign Address*, earlier, for information on entering a foreign address.

**Note.** If the address on page 1 of Form 1040-NR is not in the United States, you can enter an address in the United States on line 35e. However, if the address on page 1 of Form 1040-NR is in the United States, the IRS cannot mail a refund to a different address in the United States.

### Line 36—Applied to Your 2023 Estimated Tax

See Line 36—Applied to Your 2023 Estimated Tax in the Instructions for Form 1040 for details.

### **Amount You Owe**

See *Amount You Owe* in the Instructions for Form 1040 for details.

### Line 37—Amount You Owe

See *Line 37—Amount You Owe* in the Instructions for Form 1040 for details

on what to report on Form 1040-NR, line 37, and payment options.

**Exception 1.** If you want to pay electronically but do not have a U.S. bank account, go to <u>IRS.gov/</u><u>Individuals/International-Taxpayers/</u><u>Foreign-Electronic-Payments</u> for more information.

**Exception 2.** If you are paying by check or money order, the check or money order must be drawn on a U.S. financial institution.

### Line 38—Estimated Tax Penalty

See *Line 38—Estimated Tax Penalty* in the Instructions for Form 1040 for details on the estimated tax penalty.

**Exception.** When computing the tax shown on your return for the current and prior year, use the same lines on Form 1040-NR as are referred to for Form 1040 or 1040-SR, except: • Substitute "lines 25d through 25g" for "line 25d" throughout, and

• Ignore the references to lines 27 and 29.

**Figuring the penalty.** See *Figuring the Penalty* under *Line 38—Estimated Tax Penalty* in the Instructions for Form 1040 for details on the estimated tax penalty.

### **Third Party Designee**

See *Third Party Designee* in the Instructions for Form 1040 for details on the third party designee.

**Exception.** The phone number you enter for the designee must be a **U.S.** phone number.

### Sign Your Return

See *Sign Your Return* in the Instructions for Form 1040 for details on signing your return.

**Exception 1.** You can have an agent in the United States prepare and sign your return if you could not do so for one of the following reasons.

• You were ill.

• You were not in the United States at any time during the 60 days before the return was due.

• Other reasons approved by the IRS, which you explain in writing to:

Department of the Treasury Internal Revenue Service Austin, TX 73301-0215 U.S.A.

**Exception 2.** The discussion of joint returns does not apply to you. A person filing Form 1040-NR cannot file a joint return.

### **Identity Protection PIN**

See *Identity Protection PIN* in the Instructions for Form 1040 for details on Identity Protection Personal Identification Numbers (IP PINs).

# Phone Number and Email Address

See Phone Number and Email Address under Identity Protection PIN in the Instructions for Form 1040 for details on phone numbers and email addresses.

### Paid Preparer Must Sign Your Return

See *Paid Preparer Must Sign Your Return* in the Instructions for Form 1040 for details on paid preparers.

### **Assemble Your Return**

See Assemble Your Return in the Instructions for Form 1040 for details on assembling your return.

**Exception.** Attach a copy of Forms W-2, 1042-S, SSA-1042S, RRB-1042S, 2439, and 8288-A to the front of Form 1040-NR. If you received a Form W-2c (a corrected Form W-2), attach a copy of your original Forms W-2 and any Forms W-2c. Also attach Form(s) 1099-R to the front of Form 1040-NR if tax was withheld. Attach Form 8805 to the back of your return. Enclose, but do not attach, any payment.

### 2022 Tax Table

See the 2022 Tax Table in the Instructions for Form 1040 to determine your tax. For an example of how to locate your tax for the Form 1040-NR, see the 2022 Form 1040-NR Sample Table below.

**Exception 1.** Because you are filing Form 1040-NR, you have only three filing statuses: Single, Married filing separately, or Qualifying surviving spouse. Do not use the amounts in the column for Head of a household. Use the amounts in the Married filing jointly column only if you are a Qualifying surviving spouse. **Exception 2.** If you are filing for an estate or trust, you must use <u>Tax Rate</u> <u>Schedule W</u>, later, to figure your tax.

**Exception 3.** Because you cannot file a joint return, use the 2022 Form 1040-NR Sample Table below instead of the one under the 2022 Tax Table in the Instructions for Form 1040.

### 2022 Tax Computation Worksheet—Line 16

See the 2022 Tax Computation Worksheet—Line 16 in the Instructions for Form 1040. **Exception 1.** If you must use the tax computation worksheets based on the line 16 instructions, use the Section A Worksheet for Single, the Section B Worksheet for Qualifying surviving spouse, or the Section C Worksheet for Married filing separately, as applicable, and enter the amount on Form 1040-NR, line 16.

**Exception 2.** As noted earlier, if you are filing for an estate or trust, you must use <u>Tax Rate Schedule W</u>, later, to figure your tax.

### 2022 Form 1040-NR Sample Table

**Example**. Shannon's filing status is Married filing separately. Shannon's taxable income on Form 1040-NR, line 15, is \$25,300. First, Shannon finds the \$25,300–25,350 taxable income line. Next, Shannon finds the column for Married filing separately and reads down the column. The amount shown where the taxable income line and filing status column meet is \$2,834. This is the tax amount Shannon should enter in the entry space on Form 1040-NR, line 16.

At But Least Less Than	Single	filing	Married filing sepa- rately	Head of a house- hold
	Your tax is—			
25,200 25,250 25,250 25,300 25,300 25,350 25,350 25,400			2,828	

### **General Information**

### **The IRS Mission**

Provide America's taxpayers top-quality service by helping them understand and meet their tax responsibilities and enforce the law with integrity and fairness to all.

### How To Avoid Common Mistakes

See *How To Avoid Common Mistakes* in the Instructions for Form 1040.

**Exception 1.** Be sure to enter your identifying number (SSN or ITIN) on page 1 of Form 1040-NR. Be sure to enter the SSN, ITIN, or ATIN of your dependents under Dependents on page 1 of Form 1040-NR.

**Exception 2.** Information about standard deductions only applies to students and business apprentices eligible for the benefits of Article 21(2) of the United States–India Income Tax Treaty.

**Exception 3.** You are not eligible to claim an earned income credit as a Form 1040-NR filer.

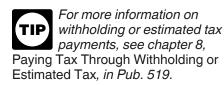
**Exception 4.** You can claim the premium tax credit for dependents only if you are a U.S. national; resident of Canada, Mexico, or South Korea; or a student or business apprentice eligible for the benefits of Article 21(2) of the United States–India Income Tax Treaty. If your filing status at the top of page 1 on Form 1040-NR is Married filing separately, you cannot take the premium tax credit unless you meet the criteria of one of the exceptions under *Married taxpayers* in the Instructions for Form 8962.

### **Innocent Spouse Relief**

*Innocent Spouse Relief* in the Instructions for Form 1040 does not apply to Form 1040-NR filers. Form 1040-NR filers can't file a joint return.

### Income Tax Withholding and Estimated Tax Payments for 2023

See Income Tax Withholding and Estimated Tax Payments for 2023 in the Instructions for Form 1040 for more details.



### Secure Your Tax Records From Identity Theft

See Secure Your Tax Records From Identity Theft in the Instructions for Form 1040 for more details.

### How Do You Make a Gift To Reduce Debt Held By the Public?

See How Do You Make a Gift To Reduce Debt Held By the Public? in the Instructions for Form 1040 for more details.

# How Long Should Records Be Kept?

See *How Long Should Records Be Kept?* in the Instructions for Form 1040 for more details.

### How Do You Amend Your Tax Return?

See Amended Return in the Instructions for Form 1040 for more details.

# Need a Copy of Your Tax Return?

See Need a Copy of Your Tax Return Information? in the Instructions for Form 1040 for more details.

**Exception.** If you are calling to get a free transcript and you are outside the United States, call 267-941-1000 (English-speaking only). This number is not toll free.

### **Death of a Taxpayer**

See *Death of a Taxpayer* in the Instructions for Form 1040 for more details.

### Past Due Returns

See *Past Due Returns* in the Instructions for Form 1040 for more details.

### How To Get Tax Help

If you have questions about a tax issue; need help preparing your tax return; or want to download free publications, forms, or instructions, go to <u>*IRS.gov*</u> to find resources that can help you right away.

Preparing and filing your tax re-

turn. After receiving all your wage and earnings statements (Forms W-2, W-2G, 1099-R, 1099-MISC, 1099-NEC, etc.); unemployment compensation statements (by mail or in a digital format) or other government payment statements (Form 1099-G); and interest, dividend, and retirement statements from banks and investment firms (Forms 1099), vou have several options to choose from to prepare and file your tax return. You can prepare the tax return yourself, see if you qualify for free tax preparation, or hire a tax professional to prepare your return.

### Free options for tax preparation.

Go to <u>*IRS.gov*</u> to see your options for preparing and filing your return online or in your local community, if you qualify, which include the following.

• Free File. This program lets you prepare and file your federal individual income tax return for free using brand-name tax-preparation-and-filing software or Free File fillable forms. However, state tax preparation may not be available through Free File. Go to *IRS.gov/FreeFile* to see if you qualify for free online federal tax preparation, e-filing, and direct deposit or payment options.

• VITA. The Volunteer Income Tax Assistance (VITA) program offers free tax help to people with low-to-moderate incomes, persons with disabilities, and limited-English-speaking taxpayers who need help preparing their own tax

#### returns. Go to IRS.gov/VITA,

download the free IRS2Go app, or call 800-906-9887 for information on free tax return preparation.

• **TCE.** The Tax Counseling for the Elderly (TCE) program offers free tax help for all taxpayers, particularly those who are 60 years of age and older. TCE volunteers specialize in answering questions about pensions and retirement-related issues unique to seniors. Go to *IRS.gov/TCE*, download the free IRS2Go app, or call 888-227-7669 for information on free tax return preparation.

• MilTax. Members of the U.S. Armed Forces and qualified veterans may use MilTax, a free tax service offered by the Department of Defense through Military OneSource. For more information, go to <u>MilitaryOneSource</u> (<u>MilitaryOneSource.mil/MilTax</u>).

Also, the IRS offers Free Fillable Forms, which can be completed online and then filed electronically regardless of income.

#### Using online tools to help prepare your return. Go to <u>IRS.gov/Tools</u> for the following.

• The <u>Earned Income Tax Credit</u> <u>Assistant (IRS.gov/EITCAssistant)</u> determines if you're eligible for the earned income credit (EIC).

• The <u>Online EIN Application</u> (<u>IRS.gov/EIN</u>) helps you get an employer identification number (EIN) at no cost.

• The <u>Tax Withholding Estimator</u> (<u>IRS.gov/W4app</u>) makes it easier for you to estimate the federal income tax you want your employer to withhold from your paycheck. This is tax withholding. See how your withholding affects your refund, take-home pay, or tax due.

• The *First-Time Homebuyer Credit* <u>Account Look-up</u> (<u>IRS.gov/</u> <u>HomeBuyer</u>) tool provides information on your repayments and account balance.

• The <u>Sales Tax Deduction</u> <u>Calculator</u> (<u>IRS.gov/SalesTax</u>) figures the amount you can claim if you itemize deductions on Schedule A (Form 1040).



Getting answers to your tax questions. On IRS.gov, you can get up-to-date information

on current events and changes in tax law. • <u>IRS.gov/Help</u>: A variety of tools to help you get answers to some of the most common tax questions.

• *IRS.gov/ITA*: The Interactive Tax Assistant, a tool that will ask you questions and, based on your input, provide answers on a number of tax law topics.

 IRS.gov/Forms: Find forms, instructions, and publications. You will find details on the most recent tax changes and interactive links to help you find answers to your questions.
 You may also be able to access tax law information in your electronic filing software.

Need someone to prepare your tax

**return?** There are various types of tax return preparers, including enrolled agents, certified public accountants (CPAs), accountants, and many others who don't have professional credentials. If you choose to have someone prepare your tax return, choose that preparer wisely. A paid tax preparer is:

• Primarily responsible for the overall substantive accuracy of your return,

• Required to sign the return, and

• Required to include their preparer tax identification number (PTIN).

Although the tax preparer always signs the return, you're ultimately responsible for providing all the information required for the preparer to accurately prepare your return. Anyone paid to prepare tax returns for others should have a thorough understanding of tax matters. For more information on how to choose a tax preparer, go to <u>Tips for Choosing</u> <u>a Tax Preparer</u> on IRS.gov.

#### **Coronavirus.** Go to <u>IRS.gov/</u> <u>Coronavirus</u> for links to information on the impact of the coronavirus, as well as tax relief available for individuals and families, small and large businesses, and tax-exempt organizations.

**Employers can register to use Business Services Online.** The Social Security Administration (SSA) offers online service at <u>SSA.gov/</u> <u>employer</u> for fast, free, and secure online W-2 filing options to CPAs, accountants, enrolled agents, and individuals who process Form W-2, Wage and Tax Statement, and Form W-2c, Corrected Wage and Tax Statement.

#### **IRS social media.** Go to *IRS.gov/ SocialMedia* to see the various social media tools the IRS uses to share the latest information on tax changes, scam alerts, initiatives, products, and services. At the IRS, privacy and security are our highest priority. We use these tools to share public information with you. **Don't** post your social security number (SSN) or other confidential information on social media sites. Always protect your identity when using any social networking site.

The following IRS YouTube channels provide short, informative videos on various tax-related topics in English, Spanish, and ASL.

- Youtube.com/irsvideos.
- Youtube.com/irsvideosmultilingua.
- Youtube.com/irsvideosASL.

Watching IRS videos. The IRS Video portal (*IRSVideos.gov*) contains video and audio presentations for individuals, small businesses, and tax professionals.

Online tax information in other languages. You can find information on <u>IRS.gov/MyLanguage</u> if English isn't your native language.

Free Over-the-Phone Interpreter (OPI) Service. The IRS is committed to serving our multilingual customers by offering OPI services. The OPI Service is a federally funded program and is available at Taxpayer Assistance Centers (TACs), other IRS offices, and every VITA/TCE return site. The OPI Service is accessible in more than 350 languages.

### Accessibility Helpline available for taxpayers with disabilities.

Taxpayers who need information about accessibility services can call 833-690-0598. The Accessibility Helpline can answer questions related to current and future accessibility products and services available in alternative media formats (for example, braille, large print, audio, etc.). The Accessibility Helpline does not have access to your IRS account. For help with tax law, refunds, or account-related issues, go to <u>IRS.gov/</u> LetUsHelp.

**Note.** Form 9000, Alternative Media Preference, or Form 9000(SP) allows you to elect to receive certain types of written correspondence in the following formats.

- Standard Print.
- Large Print.
- Braille.
- Audio (MP3).
- Plain Text File (TXT).
- Braille Ready File (BRF).

**Disasters.** Go to *Disaster Assistance* and *Emergency Relief for Individuals* and *Businesses* to review the available disaster tax relief.

#### Getting tax forms and publica-

tions. Go to <u>IRS.gov/Forms</u> to view, download, or print all the forms, instructions, and publications you may need. Or, you can go to <u>IRS.gov/</u> <u>OrderForms</u> to place an order.

Getting tax publications and instructions in eBook format. You can also download and view popular tax publications and instructions (including the Instructions for Form 1040) on mobile devices as eBooks at *IRS.gov/eBooks*.

**Note.** IRS eBooks have been tested using Apple's iBooks for iPad. Our eBooks haven't been tested on other dedicated eBook readers, and eBook functionality may not operate as intended.

Access your online account (individual taxpayers only). Go to IRS.gov/Account to securely access information about your federal tax account.

• View the amount you owe and a breakdown by tax year.

• See payment plan details or apply for a new payment plan.

• Make a payment or view 5 years of payment history and any pending or scheduled payments.

• Access your tax records, including key data from your most recent tax return, and transcripts.

• View digital copies of select notices from the IRS.

- Approve or reject authorization requests from tax professionals.
- View your address on file or manage your communication

preferences. **Tax Pro Account.** This tool lets your tax professional submit an authorization request to access your

individual taxpayer <u>IRS online</u> <u>account</u>. For more information, go to <u>IRS.gov/TaxProAccount</u>.

Using direct deposit. The fastest way to receive a tax refund is to file electronically and choose direct

deposit, which securely and electronically transfers your refund directly into your financial account. Direct deposit also avoids the possibility that your check could be lost, stolen, destroyed, or returned undeliverable to the IRS. Eight in 10 taxpayers use direct deposit to receive their refunds. If you don't have a bank account, go to <u>IRS.gov/</u> <u>DirectDeposit</u> for more information on where to find a bank or credit union that can open an account online.

**Getting a transcript of your return.** The quickest way to get a copy of your tax transcript is to go to *IRS.gov/ Transcripts*. Click on either "Get Transcript Online" or "Get Transcript by Mail" to order a free copy of your transcript. If you prefer, you can order your transcript by calling 800-908-9946.

### Reporting and resolving your tax-related identity theft issues.

• Tax-related identity theft happens when someone steals your personal information to commit tax fraud. Your taxes can be affected if your SSN is used to file a fraudulent return or to claim a refund or credit.

• The IRS doesn't initiate contact with taxpayers by email, text messages (including shortened links), telephone calls, or social media channels to request or verify personal or financial information. This includes requests for personal identification numbers (PINs), passwords, or similar information for credit cards, banks, or other financial accounts.

• Go to IRS.gov/IdentityTheft, the IRS Identity Theft Central webpage, for information on identity theft and data security protection for taxpayers, tax professionals, and businesses. If your SSN has been lost or stolen or you suspect you're a victim of tax-related identity theft, you can learn what steps you should take.

• Get an Identity Protection PIN (IP PIN). IP PINs are six-digit numbers assigned to taxpayers to help prevent the misuse of their SSNs on fraudulent federal income tax returns. When you have an IP PIN, it prevents someone else from filing a tax return with your SSN. To learn more, go to IRS.gov/IPPIN.

### Ways to check on the status of your refund.

• Go to IRS.gov/Refunds.

• Download the official IRS2Go app to your mobile device to check your refund status.

• Call the automated refund hotline at 800-829-1954.

**Note.** The IRS can't issue refunds before mid-February for returns that claimed the EIC or the additional child tax credit (ACTC). This applies to the entire refund, not just the portion associated with these credits.

**Making a tax payment.** Go to <u>*IRS.gov/Payments*</u> for information on how to make a payment using any of the following options.

• <u>IRS Direct Pay</u>: Pay your individual tax bill or estimated tax payment directly from your checking or savings account at no cost to you.

• <u>Debit or Credit Card</u>: Choose an approved payment processor to pay online or by phone.

• <u>Electronic Funds Withdrawal</u>: Schedule a payment when filing your federal taxes using tax return preparation software or through a tax professional.

• <u>Electronic Federal Tax Payment</u> <u>System</u>: Best option for businesses. Enrollment is required.

• <u>Check or Money Order</u>: Mail your payment to the address listed on the notice or instructions.

• <u>Cash</u>: You may be able to pay your taxes with cash at a participating retail store.

• <u>Same-Day Wire</u>: You may be able to do same-day wire from your financial institution. Contact your financial institution for availability, cost, and time frames.

**Note.** The IRS uses the latest encryption technology to ensure that the electronic payments you make online, by phone, or from a mobile device using the IRS2Go app are safe and secure. Paying electronically is quick, easy, and faster than mailing in a check or money order.

What if I can't pay now? Go to IRS.gov/Payments for more information about your options.

• Apply for an <u>online payment</u> <u>agreement</u> (<u>IRS.gov/OPA</u>) to meet your tax obligation in monthly installments if you can't pay your taxes in full today. Once you complete the online process, you will receive immediate notification of whether your agreement has been approved.

#### Use the <u>Offer in Compromise Pre-</u>

<u>Qualifier</u> to see if you can settle your tax debt for less than the full amount you owe. For more information on the Offer in Compromise program, go to <u>IRS.gov/OIC</u>.

**Filing an amended return.** Go to <u>*IRS.gov/Form1040X*</u> for information and updates.

**Checking the status of your amended return.** Go to <u>IRS.gov/WMAR</u> to track the status of Form 1040-X amended returns.

**Note.** It can take up to 3 weeks from the date you filed your amended return for it to show up in our system, and processing it can take up to 16 weeks.

Understanding an IRS notice or letter you've received. Go to IRS.gov/Notices to find additional information about responding to an IRS notice or letter.

Note. You can use Schedule LEP (Form 1040), Request for Change in Language Preference, to state a preference to receive notices, letters, or other written communications from the IRS in an alternative language. You may not immediately receive written communications in the requested language. The IRS's commitment to LEP taxpayers is part of a multi-year timeline that is scheduled to begin providing translations in 2023. You will continue to receive communications, including notices and letters in English until they are translated to your preferred language.

Contacting your local IRS office.

Keep in mind, many questions can be answered on IRS.gov without visiting an IRS TAC. Go to <u>IRS.gov/</u> <u>LetUsHelp</u> for the topics people ask about most. If you still need help, IRS TACs provide tax help when a tax issue can't be handled online or by phone. All TACs now provide service by appointment, so you'll know in advance that you can get the service you need without long wait times. Before you visit, go to <u>IRS.gov/</u> <u>TACLocator</u> to find the nearest TAC and to check hours, available services, and appointment options. Or, on the IRS2Go app, under the Stay Connected tab, choose the Contact Us option and click on "Local Offices."

### The Taxpayer Advocate Service (TAS) Is Here To Help You What Is TAS?

TAS is an *independent* organization within the IRS that helps taxpayers and protects taxpayer rights. Their job is to ensure that every taxpayer is treated fairly and that you know and understand your rights under the *Taxpayer Bill of Rights*.

### How Can You Learn About Your Taxpayer Rights?

The Taxpayer Bill of Rights describes 10 basic rights that all taxpayers have when dealing with the IRS. Go to <u>TaxpayerAdvocate.IRS.gov</u> to help you understand what these rights mean to you and how they apply. These are **your** rights. Know them. Use them.

### What Can TAS Do for You?

TAS can help you resolve problems that you can't resolve with the IRS. And their service is free. If you qualify for their assistance, you will be assigned to one advocate who will work with you throughout the process and will do everything possible to resolve your issue. TAS can help you if:

• Your problem is causing financial difficulty for you, your family, or your business;

• You face (or your business is facing) an immediate threat of adverse action; or

• You've tried repeatedly to contact the IRS but no one has responded, or the IRS hasn't responded by the date promised.

### How Can You Reach TAS?

TAS has offices <u>in every state, the</u> <u>District of Columbia, and Puerto Rico</u>. Your local advocate's number is in your local directory and at <u>TaxpayerAdvocate.IRS.gov/Contact-</u> <u>Us</u>. You can also call them at 877-777-4778.

### How Else Does TAS Help Taxpayers?

TAS works to resolve large-scale problems that affect many taxpayers. If you know of one of these broad issues, report it to them at <u>IRS.gov/</u><u>SAMS</u>.

### **TAS for Tax Professionals**

TAS can provide a variety of information for tax professionals, including tax law updates and guidance, TAS programs, and ways to let TAS know about systemic problems you've seen in your practice.

### Low Income Taxpayer Clinics (LITCs)

LITCs are independent from the IRS. LITCs represent individuals whose income is below a certain level and need to resolve tax problems with the IRS, such as audits, appeals, and tax collection disputes. In addition, LITCs can provide information about taxpayer rights and responsibilities in different languages for individuals who speak English as a second language. Services are offered for free or a small fee for eligible taxpayers. To find an LITC near you, go to TaxpayerAdvocate.IRS.gov/ about-us/Low-Income-Taxpayer-Clinics-LITC or see IRS Pub. 4134, Low Income Taxpayer Clinic List.

### **Interest and Penalties**

See Interest and Penalties in the Instructions for Form 1040 for more details.

### **Refund Information**

See *Refund Information* in the Instructions for Form 1040 for more details.

**Exception.** The processing of refund requests of tax withheld and reported on a Form 1042-S, Form 8805, or Form 8288-A may require additional time. Allow up to 6 months for these refunds to be issued.

### Instructions for Schedule 1 (Form 1040)—Additional Income and Adjustments to Income

### **General Instructions**

As noted in *Form 1040-NR Helpful Hints*, earlier, you may need to use Schedule 1 (Form 1040) if you have additional income, such as business or farm income or loss, unemployment compensation, prize or award money, or gambling winnings or any deductions to claim, such as the student loan interest deduction, self-employment tax, or educator expenses.

When completing a line on Schedule 1 (Form 1040), look to the instructions below for that line, which may direct you to the **Schedule 1 instructions found in the Instructions for Form 1040** for guidance.

See the specific line instructions below for any **Exceptions**. For example, see Line 1 below, which has three exceptions. Also, only use the guidance for the filing status you checked at the top of page 1 of Form 1040-NR. No other guidance under Instructions for Schedule 1 in the Instructions for Form 1040 will apply to you.

### **Additional Income**

### Line 1—Taxable Refunds, Credits, or Offsets of State and Local Income Taxes

See *Line 1* under *Instructions for Schedule 1* in the Instructions for Form 1040 for details.

**Exception 1.** The state or local income tax must be of a U.S. state or local government.

**Exception 2.** Ignore the TIP. The only reason none of your refund would be taxable is, if in the year you paid the state or local income tax, you did not itemize deductions on Schedule A (Form 1040-NR); or you were a student or business apprentice eligible for the benefits of the United States–India Income Tax Treaty, Article 21(2), and you elected to use the standard deduction.

**Exception 3.** Use *Itemized Deduction Recoveries* in Pub. 525 instead of the State and Local Income Tax Refund Worksheet—Schedule 1, Line 1, in the Instructions for Form 1040.

#### Lines 2a and 2b—Alimony Received

Leave lines 2a and 2b of Schedule 1 (Form 1040) blank. Do not follow the instructions in *Lines 2a and 2b—Alimony Received* under *Instructions for Schedule 1* in the Instructions for Form 1040. A person filing Form 1040-NR does not report alimony on lines 2a and 2b. You will report any alimony received on Schedule NEC (Form 1040-NR).

### Line 3—Business Income or (Loss)

See *Line 3* under *Instructions for Schedule 1* in the Instructions for Form 1040 for details on business income or (loss).

**Exception 1.** Report only your effectively connected income and expenses from Schedule C (Form 1040).

**Exception 2.** Include any income you received as a dealer in stocks, securities, and commodities through your U.S. office or dependent agent. If you dealt in these items through an independent agent, such as a U.S. broker, custodian, or commissioned agent, your income may not be considered effectively connected with a U.S. business.

### Line 4—Other Gains or (Losses)

See *Line 4* under *Instructions for Schedule 1* in the Instructions for Form 1040 for details on other gains or (losses).

**Exception.** The assets must have been used in a U.S. trade or business.

### Line 5—Rental Real Estate, Royalties, Partnerships, S Corporations, Trusts, etc.

Form 1040-NR filers can't be shareholders in S corporations. Even though the text for line 5 on Schedule 1 (Form 1040) mentions S corporations, the reference to S corporations doesn't apply to Form 1040-NR filers.

Report income or loss from rental real estate, royalties, partnerships, estates, trusts, and residual interests in real estate mortgage investment conduits (REMICs) on Schedule 1 (Form 1040), line 5. Use Schedule E (Form 1040) to figure the amount to enter on Schedule 1 (Form 1040), line 5, and attach Schedule E (Form 1040) to your return. For more information, see the Instructions for Schedule E (Form 1040).

If you are electing to treat **TIP** income from real property located in the United States as effectively connected with a U.S. trade or business, report the rental income or loss on Schedule 1 (Form 1040), line 5. See Income You Can Elect To Treat as Effectively Connected With a U.S. Trade or Business, earlier, for more details on how to make the election. If you have not made or do not make the election, report the rental income on Schedule NEC (Form 1040-NR), line 6. See Income From Real Property in chapter 4 of Pub. 519 for more details.

### Line 6—Farm Income or (Loss)

Report farm income and expenses on line 6. Use Schedule F (Form 1040) to figure the amount to enter on line 6 and attach Schedule F (Form 1040) to your return. For more information, see the Instructions for Schedule F (Form 1040). Also see Pub. 225, Farmer's Tax Guide, for a list of important dates that apply to farmers.

### Line 7—Unemployment Compensation

See *Line 7* under *Instructions for Schedule 1* in the Instructions for Form 1040 for details on unemployment compensation.

### Lines 8a Through 8z—Other Income

See Lines 8a Through 8z under Instructions for Schedule 1 in the Instructions for Form 1040 for details on other income, but see Line 8a through Line 8z below for exceptions.

#### Line 8a—Net operating loss (NOL)

See *Line 8a* under *Instructions for Schedule 1* in the Instructions for Form 1040 for details on net operating losses.

#### Line 8b—Gambling winnings

See *Line 8b* under *Instructions for Schedule 1* in the Instructions for Form 1040 for details on gambling winnings.

**Exception.** Income from gambling entered on line 8b must be from an effectively connected U.S. trade or business. If it is not from an effectively connected U.S. trade or business, but is U.S. sourced, enter the income on Schedule NEC (Form 1040-NR).

#### Line 8c—Cancellation of debt

See *Line 8c* under *Instructions for Schedule 1* in the Instructions for Form 1040 for details on cancellation of debt.

**Exception.** For Form 1040-NR filers, canceled debts in box 2 of Form 1042-S should be included on Schedule 1 (Form 1040), line 8c.

### Line 8d—Foreign earned income exclusion from Form 2555

Leave Schedule 1 (Form 1040), line 8d, blank. The foreign earned income exclusion and housing exclusion from Form 2555 do not apply to Form 1040-NR filers.

#### Line 8e—Income from Form 8853

See *Line 8e* under *Instructions for Schedule 1* in the Instructions for Form 1040 for details on Form 8853, Archer MSAs and Long-Term Care Insurance Contracts.

#### Line 8f—Income from Form 8889

See *Line 8f* under *Instructions for Schedule 1* in the Instructions for Form 1040 for details on Form 8889, Health Savings Accounts (HSAs).

### Line 8g—Alaska Permanent Fund dividends

Leave Schedule 1 (Form 1040), line 8g, blank. Alaska Permanent Fund dividends do not apply to Form 1040-NR filers.

### Line 8h—Jury duty pay

Leave Schedule 1 (Form 1040), line 8h, blank. Jury duty pay does not apply to Form 1040-NR filers.

#### Line 8i—Prizes and awards

See *Line 8i* under *Instructions for Schedule 1* in the Instructions for Form 1040 for details on prizes and awards.

**Exception.** The prizes and awards must be from your trade or business.

### Line 8j—Activity not engaged in for profit income

Leave Schedule 1 (Form 1040), line 8j, blank. Form 1040-NR filers do not include income on this line because this income is not from a trade or business. Include this income on Schedule NEC (Form 1040-NR) on the applicable line.

### Line 8k—Stock options

See *Line 8k* under *Instructions for Schedule 1* in the Instructions for Form 1040 for details on stock options.

Line 8l—Income from the rental of personal property if you engaged in the rental for profit but were not in the business of renting such property

Leave line 8I blank. Include this income on Schedule NEC (Form 1040-NR), line 6.

### Line 8m—Olympic and Paralympic medals and USOC prize money

See *Line 8m* under *Instructions for Schedule 1* in the Instructions for Form 1040 for details on Olympic and Paralympic medals and USOC prize money.

**Exception.** The medals and prize money must be from your U.S. trade or business.

#### Line 8n—Section 951(a) inclusion

Leave Schedule 1 (Form 1040), line 8n, blank. The section 951(a) inclusion does not apply to Form 1040-NR filers.

### Line 80—Section 951A(a) inclusion

Leave Schedule 1 (Form 1040), line 80, blank. The section 951A(a) inclusion does not apply to Form 1040-NR filers.

### Line 8p—Section 461(I) excess business loss adjustment

See *Line 8p* under *Instructions for Schedule 1* in the Instructions for Form 1040 for details on section 461(I).

### Line 8q—Taxable distributions from an ABLE account

See *Line 8q* under *Instructions for Schedule 1* in the Instructions for Form 1040 for details on taxable distributions from an ABLE account.

### Line 8r—Scholarship and fellowship grants not reported on Form W-2

Enter the amount of scholarship and fellowship grants not reported on Form W-2, reduced by the total amount exempt by treaty. However, if you were a degree candidate at an eligible educational organization, generally include on line 8r only the amounts you used for expenses other than tuition, fees, and required, course-related expenses. For example, amounts used for room, board, and travel must be reported on line 8r.

**Note.** Attach any Form(s) 1042-S you receive from the educational organization to page 1 of the Form 1040-NR. Scholarship and fellowship grants are reported in box 2 of Form 1042-S.

For more information about tax requirements for scholarships and fellowships, see Pub. 519 and chapter 1 of Pub. 970.

**Note.** Under some treaties, scholarship or fellowship grant income

is not exempt from tax if the income is received in exchange for the performance of services, such as teaching, research, or other services. Also, many tax treaties do not permit an exemption from tax on scholarship or fellowship grant income unless the income is from sources outside the United States. If you are a resident of a treaty country, you must know the terms of the tax treaty between the United States and the treaty country to claim treaty benefits on Form 1040-NR. See the instructions for item L of Schedule OI, later, for details.

**Example 1.** You are a citizen of a country that does not have an income tax treaty in force with the United States. You are a candidate for a degree at ABC University (located in the United States). You are receiving a full scholarship from ABC University. You are not required to perform any services, such as teaching, research, or other services, to get the scholarship, and you have no other sources of income. The total amounts you received from ABC University during 2022 are as follows.

Tuition and fees Books,	\$25,000
supplies, and equipment Room and	1,000
board	9,000
	\$35,000

The Form 1042-S you received from ABC University for 2022 shows \$9,000 in box 2 and \$1,260 (14% of \$9,000) in box 10.

**Note.** Box 2 shows only \$9,000 because withholding agents (such as ABC University) are not required to report section 117 amounts (tuition, fees, books, supplies, and equipment) on Form 1042-S.

You would enter \$9,000 on line 8r of Schedule 1 (Form 1040) only.

**Example 2.** The facts are the same as in <u>Example 1</u>, except that you are a citizen of a country that has an income tax treaty in force with the United States that includes a provision that exempts scholarship income and you were a resident of that country for income tax purposes

immediately before arriving in the United States to attend ABC University. Also, assume that, under the terms of the tax treaty, you are present in the United States only temporarily to finish your degree, and all of your scholarship income is exempt from tax because ABC University is a nonprofit educational organization.

When completing your tax return, do the following.

Provide all the required information in item L of Schedule OI (Form 1040-NR). Enter the \$9,000 shown in box 2 of Form 1042-S into column (d) of the schedule.
Enter \$9,000 from box L1(e) of Schedule OI (Form 1040-NR) on line 1k of Form 1040-NR.
Enter \$1,260 on line 25g of Form 1040-NR to report the withholding shown in box 10 of Form 1042-S.

**Note.** For this example, you will not enter any amount on line 8r of Schedule 1 (Form 1040) because the entire scholarship income shown in box 2 of Form 1042-S is exempt from tax by the treaty.

### Line 8s—Nontaxable amount of Medicaid waiver payments

See *Line 8s* under *Instructions for Schedule 1* in the Instructions for Form 1040 for details on Medicaid waiver payments.

You will not have Medicaid waiver payments unless you are a student or business apprentice eligible for the benefits in Article 21(2) of the United States–India Income Tax Treaty.

### Line 8t—Pension or annuity from a nonqualified deferred compensation plan or a nongovernmental section 457 plan

See *Line 8t* under *Instructions for Schedule 1* in the Instructions for Form 1040 for a pension or annuity from a deferred compensation plan or nongovernmental section 457 plan.

### Line 8u—Wages earned while incarcerated

Enter the amount that you received for work performed while an inmate in a

penal institution. You may receive Form(s) W-2 or Form(s) 1099.

#### Line 8z—Other income

See *Line 8z* under *Instructions for Schedule 1* in the Instructions for Form 1040 for details on other income.

**Exception 1.** If you sold a personal item at a gain, don't report this amount on line 8z. For more information about reporting this gain, see Pub. 519, U.S. Tax Guide for Aliens.

**Exception 2.** The bullet discussing "reimbursements or other amounts received for items deducted in an earlier year" only applies to items deducted on a Schedule A (Form 1040-NR). The items listed as examples in the bullet in the *Instructions for Schedule 1* are only deductible on Schedule A (Form 1040).

**Exception 3.** Gifts or bequests you receive from a foreign person are not taxable regardless of the amount.

### Adjustments to Income Line 11—Educator Expenses

See *Line 11* under *Instructions for Schedule 1* in the Instructions for Form 1040 for details on educator expenses.

### Line 12—Certain Business Expenses of Reservists, Performing Artists, and Fee-Basis Government Officials

See *Line 12* under *Instructions for Schedule 1* in the Instructions for Form 1040 for details on these business expenses.

**Exception 1.** The expenses must be related to your effectively connected income.

**Exception 2.** Do not include performing-arts-related expenses as a write-in on line 8z of Schedule 1 (Form 1040). In 2019, these expenses were a write-in on the line that is now line 8z of Schedule 1 (Form 1040).

### Line 13—Health Savings Account (HSA) Deduction

See *Line 13* under *Instructions for Schedule 1* in the Instructions for

Form 1040 for details on the HSA deduction.

#### Line 14—Moving Expenses for Members of the Armed Forces

See *Line 14* under *Instructions for Schedule 1* in the Instructions for Form 1040 for details on these moving expenses.

### Line 15—Deductible Part of Self-Employment Tax

See *Line 15* under *Instructions for Schedule 1* in the Instructions for Form 1040 for details on the deductible part of self-employment tax.

### Line 16—Self-Employed SEP, SIMPLE, and Qualified Plans

See *Line 16* under *Instructions for Schedule 1* in the Instructions for Form 1040 for details on self-employed SEP, SIMPLE, and qualified plans.

### Line 17—Self-Employed Health Insurance Deduction

See *Line 17* under *Instructions for Schedule 1* in the Instructions for Form 1040 for details on the self-employed health insurance deduction.

**Exception 1.** The rules for a shareholder in an S corporation do not apply to you. Nonresident aliens cannot be shareholders in an S corporation.

**Exception 2.** The discussion of the Schedule A medical expense deduction on line 3 of the Self-Employed Health Insurance Deduction Worksheet does not apply to you. Your Schedule A (which is called Schedule A (Form 1040-NR)) does not have a line for medical expense deductions.

**Exception 3.** Form 2555 discussions do not apply to you. You are not eligible for the foreign earned income and foreign housing benefits on Form 2555.

**Exception 4.** You can claim the premium tax credit for dependents only if you are a U.S. national; resident of Canada, Mexico, or South Korea; or a student or a business

apprentice eligible for the benefits of Article 21(2) of the United States– India Income Tax Treaty. If your filing status at the top of page 1 on Form 1040-NR is Married filing separately, you cannot claim the premium tax credit unless you also meet the criteria of one of the exceptions under *Married taxpayers* in the Instructions for Form 8962.

### Line 18—Penalty on Early Withdrawal of Savings

See *Line 18* under *Instructions for Schedule 1* in the Instructions for Form 1040 for details on the penalty on early withdrawal of savings.

### Lines 19a, 19b, and 19c—Alimony Paid

Leave lines 19a, 19b, and 19c blank on Schedule 1 (Form 1040). You are not eligible for an alimony deduction if you are filing Form 1040-NR.

### Line 20—IRA Deduction

See *Line 20* under *Instructions for Schedule 1* in the Instructions for Form 1040 for details on the IRA deduction.

**Exception 1.** When reading that section, including when completing the IRA Deduction Worksheet, follow only the guidance for the filing status you checked at the top of page 1 of Form 1040-NR.

**Exception 2.** Do not use your spouse's earned income, or your or your spouse's alimony and separate maintenance payments, when determining whether you can take the IRA deduction.

**Exception 3.** Do not apply Form 2555, Foreign Earned Income, discussions to your situation. You cannot file that form.

**Exception 4.** You must have taxable compensation effectively connected with a U.S. trade or business.

### Line 21—Student Loan Interest Deduction

See *Line 21* under *Instructions for Schedule 1* in the Instructions for Form 1040 for details on the student loan interest deduction. **Exception 1.** When reading that section including when completing the Student Loan Interest Deduction Worksheet in that section, follow only the guidance for the filing status you checked at the top of page 1 of Form 1040-NR.

**Exception 2.** If you checked the Married filing separately box at the top of page 1 of Form 1040-NR, you cannot take the student loan interest deduction.

### Line 22—Reserved for Future Use

Leave line 22 blank.

### Line 23—Archer MSA Deduction

See *Line 23* under *Instructions for Schedule 1* in the Instructions for Form 1040 for details on the Archer MSA deduction.

### Line 24—Other Adjustments

See *Line 24a* through *Line 24z* below for details and exceptions.

### Line 24a—Jury duty pay

Leave Schedule 1 (Form 1040), line 24a, blank. Jury duty pay does not apply to Form 1040-NR filers.

### Line 24b—Personal property rental expenses

Leave Schedule 1 (Form 1040), line 24b, blank unless the expenses arise from a U.S. trade or business. Form 1040-NR filers cannot deduct expenses from the rental of personal property engaged in for profit, but not as part of a U.S. trade or business.

### Line 24c—Nontaxable amount of the value of Olympic and Paralympic medals and USOC prize money reported on line 8m

See *Line 24c* under *Instructions for Schedule 1* in the Instructions for Form 1040 for details on the nontaxable amount of the value of Olympic and Paralympic medals and USOC prize money.

### Line 24d—Reforestation amortization and expenses

See *Line 24d* under *Instructions for Schedule 1* in the Instructions for Form 1040 for details on reforestation amortization and expenses.

### Line 24e—Repayment of supplemental unemployment benefits under the Trade Act of 1974

See *Line 24e* under *Instructions for Schedule 1* in the Instructions for Form 1040 for details on repayment of supplemental unemployment benefits under the Trade Act of 1974.

### Line 24f—Contributions to section 501(c)(18)(D) pension plans

See Line 24f under Instructions for Schedule 1 in the Instructions for Form 1040 for details on contributions to section 501(c)(18)(D) pension plans.

### Line 24g—Contributions by certain chaplains to section 403(b) plans

See *Line 24g* under *Instructions for Schedule 1* in the Instructions for Form 1040 for details on contributions by certain chaplains to section 403(b) plans.

### Line 24h—Attorney fees and court costs for actions involving certain unlawful discrimination claims

See *Line 24h* under *Instructions for Schedule 1* in the Instructions for Form 1040 for details on attorney fees and court costs for actions involving certain unlawful discrimination claims.

**Exception.** Do not include on line 24h attorney fees and court costs for actions involving certain unlawful discrimination claims to the extent the gross income from such actions is not effectively connected. Line 24i—Attorney fees and court costs you paid in connection with an award from the IRS for information you provided that helped the IRS detect tax law violations

See Line 24i under Instructions for Schedule 1 in the Instructions for Form 1040 for details on attorney fees and court costs you paid in connection with an award from the IRS for information you provided that helped the IRS detect tax law violations.

### Line 24j—Housing deduction from Form 2555

Leave Schedule 1 (Form 1040), line 24j, blank. The housing deduction from Form 2555 does not apply to Form 1040-NR filers.

### Line 24k—Excess deductions of section 67(e) expenses from Schedule K-1 (Form 1041)

See *Line 24k* under *Instructions for Schedule 1* in the Instructions for Form 1040 for details on excess deductions of section 67(e) expenses from Schedule K-1 (Form 1041).

### Line 24z—Other Adjustments. List type and amount

See *Line 24z* under *Instructions for Schedule 1* in the Instructions for Form 1040 for details on other adjustments.

### Instructions for Schedule 2 (Form 1040)—Additional Taxes

### **General Instructions**

As noted in *Form 1040-NR Helpful Hints*, earlier, you may need to use Schedule 2 (Form 1040) if you owe the alternative minimum tax (AMT) or need to make an excess advance premium tax credit repayment, or you owe other taxes, such as self-employment tax, household employment taxes, or additional tax on IRAs or other qualified retirement plans and tax-favored accounts.

For guidance when completing a line on Schedule 2 (Form 1040), look

to the instructions below for that line, which may direct you to the **Schedule 2 instructions found in the Instructions for Form 1040 for guidance**. Also see *General Instructions* under *Instructions for Schedule 2* in the Instructions for Form 1040 for an overview.

See the specific line instructions below for any **Exceptions**. For example, see Line 1 below, which has four exceptions. Also, only use the guidance for the filing status you checked at the top of page 1 of Form 1040-NR. No other guidance under Instructions for Schedule 2 in the Instructions for Form 1040 will apply to you.

### **Specific Instructions**

### Line 1—Alternative Minimum Tax (AMT)

See Line 1 under Instructions for Schedule 2 in the Instructions for Form 1040 for details on the alternative minimum tax.

Exception 1. For estates and trusts only. If you are filing for an estate or trust, do the following.
Use Schedule I (Form 1041) and its instructions to find out if you owe the alternative minimum tax. Do not use the Instructions for Form 1040 to figure whether you owe the alternative minimum tax.

• If you disposed of a U.S. real property interest at a gain, you must make a special computation to see if you owe this tax. For details, see *Nonresident Aliens* in the Instructions for Form 6251.

**Exception 2.** Only use the guidance for the filing status you checked at the top of page 1 of Form 1040-NR. No other guidance in *Line 1, Alternative Minimum Tax*, in the *Instructions for Schedule 2* found in the Instructions for Form 1040 will apply to you.

**Exception 3.** The following in the list under *Exception* in *Line 1* under *Instructions for Schedule 2* in the Instructions for Form 1040 do not apply to you.

• The reference to income (or loss) from S corporations. Nonresident aliens cannot be shareholders in an S corporation.

• Investment interest expense reported on Form 4952 cannot apply

to you. Nonresident aliens do not file Form 4952.

• Net qualified disaster loss **unless** you are a student or business apprentice eligible for benefits under Article 21(2) of the United States– India Income Tax Treaty and you reported a standard deduction on Schedule A (Form 1040-NR), line 7.

**Exception 4.** On line 2 of the Worksheet To See if You Should Fill in Form 6251—Schedule 2, Line 1, enter the amount from Schedule A (Form 1040-NR), line 1b. Do **not** enter the amount from line 7.

### Line 2—Excess Advance Premium Tax Credit Repayment

See *Line 2* under *Instructions for Schedule 2* in the Instructions for Form 1040 for details on the excess advance premium tax credit repayment.

**Exception.** You can claim the premium tax credit for dependents only if you are a U.S. national; resident of Canada, Mexico, or South Korea; or a student or a business apprentice eligible for the benefits of Article 21(2) of the United States–India Income Tax Treaty. If your filing status at the top of page 1 on Form 1040-NR is Married filing separately, you cannot claim the premium tax credit unless you meet the criteria of one of the exceptions under *Married taxpayers* in the Instructions for Form 8962.

### Line 4—Self-Employment Tax

Enter the amount of any taxes from Schedule SE (Form 1040). See the Instructions for Schedule SE (Form 1040) for more information.

If you are a self-employed nonresident alien, you must pay self-employment tax only if an international social security agreement (often called a totalization agreement) in effect determines that you are covered under the U.S. social security system. See the Instructions for Schedule SE (Form 1040) for information about international social security agreements. Information about totalization agreements is available at IRS.gov. Enter "totalization agreement" in the search box there. You can also find information at <u>SSA.gov/international</u> under "International Agreements."

If you are not required to pay self-employment tax but do so anyway, you will not be eligible to receive social security benefits.

#### Line 5—Social Security and Medicare Tax From Form 4137

See *Line 5* under *Instructions for Schedule 2* in the Instructions for Form 1040 for details on social security and Medicare tax on unreported tip income from Form 4137.

### Line 6—Uncollected Social Security and Medicare Tax From Form 8919

See *Line 6* under *Instructions for Schedule 2* in the Instructions for Form 1040 for details on uncollected social security and Medicare tax on wages from Form 8919.

**Exception.** Enter the amount from line 6 of Form 8919 on Form 1040-NR, line 1g, as Form 8919, line 6, indicates.

### Line 8—Additional Tax on IRAs, Other Qualified Retirement Plans, etc.

See *Line 8* under *Instructions for Schedule 2* in the Instructions for Form 1040 for details on additional tax on IRAs, other qualified retirement plans, etc.

### Line 9—Household Employment Taxes

See *Line 9* under *Instructions for Schedule 2* in the Instructions for Form 1040 for details on household employment taxes.

### Line 10—First-Time Homebuyer Credit Repayment

See *Line 10* under *Instructions for Schedule 2* in the Instructions for Form 1040 for details on first-time homebuyer credit repayment.

#### Line 11—Additional Medicare Tax

See Line 11 under Instructions for Schedule 2 in the Instructions for Form 1040 for details on the Additional Medicare Tax from Form 8959.

### Line 12—Net Investment Income Tax

See Line 12 under Instructions for Schedule 2 in the Instructions for Form 1040 for details on the net investment income tax from Form 8960.

**Exception.** You are only liable for the net investment income tax if you are a dual-status taxpayer (see <u>Dual-Status</u> <u>Taxpayers</u>, earlier). You may owe this tax for the part of the year you were a U.S. resident (see Form 8960 and its instructions).

### Line 13—Uncollected Social Security and Medicare or RRTA Tax on Tips or Group-Term Life Insurance

See Line 13 under Instructions for Schedule 2 in the Instructions for Form 1040 for details on uncollected social security and Medicare or RRTA tax on tips or group-term life insurance from Form W-2, box 12.

### Line 14—Interest on Tax Due on Installment Income From the Sale of Certain Residential Lots and Timeshares

See Line 14 under Instructions for Schedule 2 in the Instructions for Form 1040 for details on interest on tax due on installment income from the sale of certain residential lots and timeshares.

### Line 15—Interest on the Deferred Tax on Gain From Certain Installment Sales With a Sales Price Over \$150,000

See *Line 15* under *Instructions for Schedule 2* in the Instructions for Form 1040 for details on interest on the deferred tax on gain from certain installment sales with a sales price over \$150,000.

### Line 16—Recapture of Low-Income Housing Credit From Form 8611

See *Line 16* under *Instructions for Schedule 2* in the Instructions for Form 1040 for details on recapture of low-income housing credit from Form 8611.

### Lines 17a Through 17z—Other Additional Taxes

See *Line 17a* through *Line 17z* below for details and exceptions.

### Line 17a—Recapture of other credits

See *Line 17a* under *Instructions for Schedule 2* in the Instructions for Form 1040 for details on recapture of other credits.

### Line 17b—Recapture of federal mortgage subsidy

See *Line 17b* under *Instructions for Schedule 2* in the Instructions for Form 1040 for details on recapture of federal mortgage subsidy.

### Line 17c—Additional tax on HSA distributions

See *Line 17c* under *Instructions for Schedule 2* in the Instructions for Form 1040 for details on additional tax on HSA distributions.

### Line 17d—Additional tax on an HSA

See *Line 17d* under *Instructions for Schedule 2* in the Instructions for Form 1040 for details on additional tax on an HSA.

### Line 17e—Additional tax on Archer MSA distributions

See *Line 17e* under *Instructions for Schedule 2* in the Instructions for Form 1040 for details on additional tax on Archer MSA distributions from Form 8853.

### Line 17f—Additional tax on Medicare Advantage MSA distributions

See Line 17f under Instructions for Schedule 2 in the Instructions for

Form 1040 for details on additional tax on Medicare Advantage MSA distributions from Form 8853.

# Line 17g—Recapture of a charitable contribution deduction related to a fractional interest in tangible personal property

See *Line 17g* under *Instructions for Schedule 2* in the Instructions for Form 1040 for details on recapture of a charitable contribution deduction related to a fractional interest in tangible personal property.

### Line 17h—Income you received from a nonqualified deferred compensation plan that fails to meet the requirements of section 409A

See Line 17h under Instructions for Schedule 2 in the Instructions for Form 1040 for details on income you received from a nonqualified deferred compensation plan that fails to meet the requirements of section 409A.

### Line 17i—Compensation you received from a nonqualified deferred compensation plan described in section 457A

See *Line 17i* under *Instructions for Schedule 2* in the Instructions for Form 1040 for details on compensation you received from a nonqualified deferred compensation plan described in section 457A.

### Line 17j—Section 72(m)(5) excess benefits tax

See Line 17j under Instructions for Schedule 2 in the Instructions for Form 1040 for details on the section 72(m)(5) excess benefits tax.

### Line 17k—Golden parachute payments

See *Line 17k* under *Instructions for Schedule 2* in the Instructions for Form 1040 for details on golden parachute payments.

### Line 17I—Tax on accumulation distribution of trusts

See *Line 17I* under *Instructions for Schedule 2* in the Instructions for Form 1040 for details on tax on accumulation distribution of trusts.

### Line 17m—Excise tax on insider stock compensation from an expatriated corporation

See Line 17m under Instructions for Schedule 2 in the Instructions for Form 1040 for details on excise tax on insider stock compensation from an expatriated corporation.

### Line 17n—Look-back interest under section 167(g) or 460(b) from Form 8697 or 8866

See Line 17n under Instructions for Schedule 2 in the Instructions for Form 1040 for details on look-back interest under section 167(g) or 460(b) from Form 8697 or 8866.

### Line 170—Tax on non-effectively connected income for any part of the year you were a nonresident alien from Form 1040-NR

Leave Schedule 2, line 17o, blank, unless you are a dual-status taxpayer. If you are not a dual-status taxpayer, enter the tax on your noneffectively connected income (that is, your income not effectively connected with a U.S. trade or business) on Form 1040-NR, line 23a. See <u>Instructions</u> for Schedule NEC (Form 1040-NR), later.

### Line 17p—Any interest from Form 8621, line 16f, relating to distributions from, and dispositions of, stock of a section 1291 fund

Leave Schedule 2, line 17p, blank. Persons filing Form 1040-NR do not file Form 8621.

### Line 17q—Any interest from Form 8621, line 24

Leave Schedule 2, line 17q, blank. Persons filing Form 1040-NR do not file Form 8621.

#### Line 17z—Any other taxes

See Line 17z under Instructions for Schedule 2 in the Instructions for Form 1040 for details on other taxes.

### Line 20—Section 965 Net Tax Liability Installment From Form 965-A

Leave Schedule 2 (Form 1040), line 20, blank. Persons filing Form 1040-NR cannot have a section 965 net tax liability installment from Form 965-A.

### Instructions for Schedule 3 (Form 1040)—Additional **Credits and Payments**

### **General Instructions**

As noted in Form 1040-NR Helpful *Hints*, earlier, you may need to use Schedule 3 (Form 1040) if you have nonrefundable credits, other than the child tax credit or the credit for other dependents, or other payments and refundable credits.

When completing a line of Schedule 3 (Form 1040), look to the instructions below for that line, which may direct you to the Schedule 3 instructions found in the Instructions for Form 1040 for quidance. Also see General Instructions under Instructions for Schedule 3 in the Instructions for Form 1040 for an overview.



See the specific line instructions below for any CAUTION Exceptions. For example,

see Line 1 below, which has five exceptions. Also, only use the guidance for the filing status you checked at the top of page 1 of Form 1040-NR. No other guidance under Instructions for Schedule 3 in the Instructions for Form 1040 will apply to you.

### Specific Instructions

### Line 1—Foreign Tax Credit

See Line 1 under Instructions for Schedule 3 in the Instructions for Form 1040 for details on the foreign tax credit.

**Exception 1.** The TIP, requiring you to see the instructions for Forms 1040 and 1040-SR, line 16, does not apply

to you. You cannot make a section 962 election.

Exception 2. If you meet all five requirements in Line 1 under Instructions for Schedule 3 in the Instructions for Form 1040 and the income for which you are taking the foreign tax credit is income taxed by the United States, enter on Schedule 3 (Form 1040), line 1, the smaller of (a) your total foreign taxes, or (b) the total of the amounts on Form 1040-NR, line 16, and Schedule 2 (Form 1040), line 2. Otherwise, see Form 1116 to see whether you can take the credit. For details on foreign income taxed by the United States, see Foreign Income Taxed by the United States, earlier.

Exception 3. If you are an estate or trust taking the foreign tax credit, you must complete Form 1116. Exception 2 above is only for individual taxpayers.

**Exception 4.** Only use the guidance for the filing status you checked at the top of page 1 of Form 1040-NR. No other guidance in *Line 1* under Instructions for Schedule 3 in the Instructions for Form 1040 will apply to you.

Exception 5. The discussion of Form 4563 and Puerto Rico sourced income does not apply to you.

### Line 2—Credit for Child and **Dependent Care Expenses**

See Line 2 under Instructions for Schedule 3 in the Instructions for Form 1040 for details on the credit for child and dependent care expenses.

### Line 3—Education Credits

Leave Schedule 3 (Form 1040), line 3, blank. Persons filing Form 1040-NR cannot claim education credits.

### Line 4—Retirement Savings **Contributions Credit (Saver's** Credit)

See Line 4 under Instructions for Schedule 3 in the Instructions for Form 1040 for details on the retirement savings contributions credit (saver's credit).

**Exception.** Only use the guidance for the filing status you checked at the top of page 1 of Form 1040-NR. No

other guidance in Line 4 under Instructions for Schedule 3 in the Instructions for Form 1040 will apply to you.

#### Line 5—Residential Energy Credits

See Line 5 under Instructions for Schedule 3 in the Instructions for Form 1040 for details on the residential energy credits: the energy efficient home improvement credit and the residential clean energy credit.

### Lines 6a Through 6z—Other Nonrefundable Credits

See Line 6a through Line 6z below for details and exceptions.

#### Line 6a—General business credit from Form 3800

See Line 6a under Instructions for Schedule 3 in the Instructions for Form 1040 for details on the general business credit.

#### Line 6b—Credit for prior year minimum tax from Form 8801

See Line 6b under Instructions for Schedule 3 in the Instructions for Form 1040 for details on the credit for prior year minimum tax from Form 8801.

### Line 6c—Adoption credit from Form 8839

See Line 6c under Instructions for Schedule 3 in the Instructions for Form 1040 for details on the adoption credit from Form 8839.

### Line 6d—Credit for the elderly or disabled from Schedule R (Form 1040)

Leave Schedule 3 (Form 1040), line 6d, blank. The credit for the elderly or disabled from Schedule R does not apply to Form 1040-NR filers.

### Line 6e—Alternative motor vehicle credit from Form 8910

See Line 6e under Instructions for Schedule 3 in the Instructions for

Form 1040 for details on the alternative motor vehicle credit from Form 8910.

### Line 6f—Qualified plug-in motor vehicle credit from Form 8936

See *Line 6f* under *Instructions for Schedule 3* in the Instructions for Form 1040 for details on the qualified plug-in motor vehicle credit from Form 8936.

### Line 6g—Mortgage interest credit from Form 8396

See *Line 6g* under *Instructions for Schedule 3* in the Instructions for Form 1040 for details on the mortgage interest credit from Form 8396.

### Line 6h—District of Columbia first-time homebuyer credit from Form 8859

See *Line 6h* under *Instructions for Schedule 3* in the Instructions for Form 1040 for details on the District of Columbia first-time homebuyer credit from Form 8859.

### Line 6i—Qualified electric vehicle credit from Form 8834

See *Line 6i* under *Instructions for Schedule 3* in the Instructions for Form 1040 for details on the qualified electric vehicle credit from Form 8834.

### Line 6j—Alternative fuel vehicle refueling property credit from Form 8911

See *Line 6j* under *Instructions for Schedule 3* in the Instructions for Form 1040 for details on the alternative fuel vehicle refueling property credit from Form 8911.

### Line 6k—Credit to holders of tax credit bonds from Form 8912

See *Line 6k* under *Instructions for Schedule 3* in the Instructions for Form 1040 for details on the credit to holders of tax credit bonds from Form 8912.

#### Line 6I—Amount on Form 8978, line 14

See *Line 6I* under *Instructions for Schedule 3* in the Instructions for Form 1040 for details on the amount from Form 8978.

**Exception.** If you use the Negative Form 8978 Adjustment Worksheet—Schedule 3 (Line 6l), you will use the same line of Form 1040-NR that is used for Form 1040 or 1040-SR.

### Line 6z—Other nonrefundable credits

See *Line 6z* under *Instructions for Schedule 3* in the Instructions for Form 1040 for details on other nonrefundable credits.

**Exception.** The discussion of the section 962 election does not apply to you. You cannot make that election.

### Line 9—Net Premium Tax Credit

See *Line 9* under *Instructions for Schedule 3* in the Instructions for Form 1040 for details on the net premium tax credit.

**Exception.** You can claim the premium tax credit for dependents only if you are a U.S. national; resident of Canada, Mexico, or South Korea; or a student or a business apprentice eligible for the benefits of Article 21(2) of the United States–India Income Tax Treaty.

If your filing status at the top of page 1 on Form 1040-NR is Married filing separately, you cannot claim the net premium tax credit unless you meet the criteria of one of the exceptions under *Married taxpayers* in the Instructions for Form 8962.

### Line 10—Amount Paid With Request for Extension To File

See Line 10 under Instructions for Schedule 3 in the Instructions for Form 1040 for details on the amount paid with a request for extension to file.

**Exception.** The discussion of Form 2350 does not apply to you. That form is for U.S citizens and resident aliens abroad.

### Line 11—Excess Social Security and Tier 1 RRTA Tax Withheld

See *Line 11* under *Instructions for Schedule 3* in the Instructions for Form 1040 for details on excess social security and tier 1 RRTA tax withheld.

**Exception.** Only use the guidance for the filing status you checked at the top of page 1 of Form 1040-NR. No other guidance in *Line 11* under *Instructions for Schedule 3* in the Instructions for Form 1040 will apply to you. You cannot claim excess social security or tier 1 RRTA tax withheld for your spouse.

### Line 12—Credit for Federal Tax on Fuels

See Line 12 under Instructions for Schedule 3 in the Instructions for Form 1040 for details on the credit for federal tax on fuels.

#### Lines 13a Through 13z—Other Payments and Refundable Credits

See *Line 13b* through *Line 13z* below for details and exceptions.

### Line 13b—Qualified sick and family leave wages paid in 2022 from Schedule(s) H for leave taken before April 1, 2021

See *Line 13b* under *Instructions for Schedule 3* in the Instructions for Form 1040 for details on qualified sick and family leave credits from Schedule(s) H for leave taken before April 1, 2021.

# Line 13d—Credit for repayment of amounts included in income from earlier years

See Line 13d under Instructions for Schedule 3 in the Instructions for Form 1040 for details on the credit for repayment of amounts included in income from earlier years.

### Line 13e—Reserved for future use

Leave Schedule 3 (Form 1040), line 13e, blank.

# Line 13f—Net section 965 inclusions

Leave Schedule 3 (Form 1040), line 13f, blank. Net section 965 inclusions do not apply to Form 1040-NR filers.

#### Line 13g—Reserved for future use

Leave Schedule 3 (Form 1040), line 13g, blank.

Line 13h—Qualified sick and family leave wages paid in 2022 from Schedule(s) H for leave taken after March 31, 2021, and before October 1, 2021

See *Line 13h* under *Instructions for Schedule 3* in the Instructions for Form 1040 for details on qualified sick and family leave credits from Schedule(s) H for leave taken after March 31, 2021, and before October 1, 2021.

# Line 13z—Other payments or refundable credits

See *Line 13z* under *Instructions for Schedule 3* in the Instructions for Form 1040 for details on other payments and refundable credits.

**Exception.** In *Line 13z* under *Instructions for Schedule 3* in the Instructions for Form 1040, the discussion of section 960 does not apply to you. Persons filing Form 1040-NR cannot claim that credit.

# Instructions for Schedule A (Form 1040-NR)—Itemized Deductions



Before you begin:

• Do **not** use Schedule A (Form 1040-NR) with Form 1040 or Form 1040-SR. Use Schedule A (Form 1040-NR) only with Form 1040-NR. Use Schedule A (Form 1040) with Form 1040 or 1040-SR.

Use only these instructions when completing Schedule A (Form 1040-NR). Do not use the instructions for any other Schedule A.
Do not include on Schedule A (Form 1040-NR) items deducted elsewhere, such as on Form 1040-NR or Schedule C, E, or F (Form 1040).

**Note.** Except as provided in <u>Exception</u> next, include only deductions and losses properly allocated and apportioned to income effectively connected with a U.S. trade or business. Do not include deductions and/or losses that relate to exempt income or to income that is not effectively connected with a U.S. trade or business. See section 861(b).

*Exception.* You can deduct certain charitable contributions and casualty and theft losses even if they do not relate to your effectively connected income. See *Gifts to U.S. Charities* and *Casualty and Theft Losses*, later.

## State and Local Income Taxes

Line 1a. You can deduct state and local income taxes you paid or that were withheld from your salary during 2022 on income connected with a U.S. trade or business. If, during 2022, you received any refunds of, or credits for, income tax paid in earlier years, do not subtract them from the amount you deduct here. Also, do not reduce your deduction by any state or local income tax refund or credit you expect to receive for 2022. Instead, see the instructions for <u>Schedule 1</u>, line 1, earlier, in these instructions.

Safe harbor for certain charitable contributions made in exchange for a state or local income tax credit. If you made a charitable contribution in exchange for a state or local income tax credit and your charitable contribution deduction must be reduced as a result of receiving or expecting to receive the tax credit, you may qualify for a safe harbor that allows you to treat some or all of the disallowed charitable contribution as a payment of state and local income taxes.

The safe harbor applies if you meet the following conditions.

1. You made a cash contribution to an entity described in section 170(c).

2. In return for the cash contribution, you received a state or local income tax credit.

3. You must reduce your charitable contribution amount by the

amount of the state or local income tax credit you receive.

If you meet these conditions, and to the extent you apply the state or local income tax credit to this or a prior year's state or local income tax liability, you may include this amount on line 1a. To the extent you apply a portion of the credit to offset your state or local income tax liability in a subsequent year (as permitted by law), you may treat this amount as state or local income tax paid in the year the credit is applied.

For more information about this safe harbor and examples, see Treas. Reg. 1.164-3(j).

Line 1b. The deduction for state and local taxes is generally limited to \$10,000 (\$5,000 if you checked Married filing separately under Filing Status on page 1 of Form 1040-NR). On Schedule A (Form 1040-NR), line 1b, enter the amount that is the smaller of state and local income taxes from line 1a and \$10,000 (\$5,000 if you checked Married filing separately under Filing Status on page 1 of Form 1040-NR).

## Gifts to U.S. Charities

# Lines 2 Through 4

You can deduct contributions or gifts you gave to U.S. organizations that are religious, charitable, educational, scientific, or literary in purpose. You can also deduct what you gave to U.S. organizations that work to prevent cruelty to children or animals. Certain whaling captains may be able to deduct expenses paid in 2022 for Native Alaskan subsistence bowhead whale hunting activities. See Pub. 526 for details.

To verify an organization's charitable status, you can do the following.

• Check with the organization to which you made the donation. The organization should be able to provide you with verification of its charitable status.

• Use our online search tool at *IRS.gov/TEOS* to see if an organization is eligible to receive tax-deductible contributions.

**Examples of U.S. qualified charitable organizations.** Examples of U.S. qualified charitable organizations include the following.

• Churches, mosques, synagogues, temples, and other religious organizations.

 Scouts BSA, Boys and Girls Clubs of America, CARE, Girl Scouts, Goodwill Industries, Red Cross, Salvation Army, United Way.

• Fraternal orders, if the gifts will be used for the purposes listed under *Lines 2 Through 4* above.

• Veterans' and certain cultural groups.

• Nonprofit hospitals and medical research organizations.

• Most nonprofit educational organizations, such as colleges, but only if your contribution is not a substitute for tuition or other enrollment fees.

• Federal, state, and local governments if the gifts are solely for public purposes.

#### Amounts you can deduct.

Contributions can be in cash, property, or out-of-pocket expenses you paid to do volunteer work for the kinds of organizations described earlier. If you drove to and from the volunteer work, you can take the actual cost of gas and oil or 14 cents a mile. Add parking and tolls to the amount you claim under either method, but do not deduct any amounts that were repaid to you.

**Gifts from which you benefit.** If you made a gift and received a benefit in return, such as food, entertainment, or merchandise, you can generally deduct only the amount that is more than the value of the benefit. But this rule does not apply to certain membership benefits provided in return for an annual payment of \$75 or less or to certain items or benefits of token value. For details, see Pub. 526.

**Example.** You paid \$70 to a charitable organization to attend a fund-raising dinner and the value of the dinner was \$40. You can deduct only \$30.

**Gifts of \$250 or more.** You can deduct a gift of \$250 or more only if you have a contemporaneous written acknowledgment from the charitable organization showing the information in (1) and (2) next.

1. The amount of any money contributed and a description (but not value) of any property donated.

2. Whether the organization did or did not give you any goods or services in return for your contribution. If you did receive any goods or services, a description and estimate of the value must be included. If you received only intangible religious benefits (such as admission to a religious ceremony), the organization must state this, but it does not have to describe or value the benefit.

In figuring whether a gift is \$250 or more, do not combine separate donations. For example, if you gave your church \$25 each week for a total of \$1,300, treat each \$25 payment as a separate gift. If you made donations through payroll deductions, treat each deduction from each paycheck as a separate gift. See Pub. 526 if you made a separate gift of \$250 or more through payroll deduction.

To be contemporaneous, you must get the written acknowledgment from the charitable organization by the date you file your return or the due date (including extensions) for filing your return, whichever is earlier. Do not attach the contemporaneous written acknowledgment to your return. Instead, keep it for your records.

**Limit on the amount you can deduct.** See Pub. 526 to figure the amount of your deduction if any of the following applies.

1. Your cash contributions or contributions of ordinary income property are more than 30% of the amount on Form 1040-NR, line 11.

2. Your gifts of capital gain property are more than 20% of the amount on Form 1040-NR, line 11.

3. You gave gifts of property that increased in value or gave gifts of the use of property.

#### Amounts you can't deduct.

• Certain contributions to charitable organizations, to the extent that you receive a state or local income tax credit in return for your contribution. See Pub. 526 for more details and exceptions. See <u>Safe harbor for certain</u> <u>charitable contributions made</u> <u>in exchange for a state or</u> <u>local income tax credit</u>, earlier, under Line 1a, *if your cash contribution is disallowed because you received or expected to receive a credit.* 

• An amount paid to or for the benefit of a college or university in exchange for the right to purchase tickets to an athletic event in the college's or university's stadium.

• Travel expenses (including meals and lodging) while away from home performing donated services, unless there was no significant element of personal pleasure, recreation, or vacation in the travel.

Political contributions.

• Dues, fees, or bills paid to country clubs, lodges, fraternal orders, or similar groups.

• Cost of raffle, bingo, or lottery tickets. But you may be able to deduct these expenses on line 7. See <u>Line 7</u>, later, for more information on gambling losses.

• Value of your time or services.

• Value of blood given to a blood bank.

• The transfer of a future interest in tangible personal property. Generally, no deduction is allowed until the entire interest has been transferred.

• Gifts to individuals and groups that are operated for personal profit.

• Gifts to foreign organizations. But you may be able to deduct gifts to certain U.S. organizations that transfer funds to foreign charities and certain Canadian, Israeli, and Mexican charities. For details and exceptions, see Pub. 526.

• Gifts to organizations engaged in certain political activities that are of direct financial interest to your trade or business. See section 170(f)(9).

• Gifts to groups whose purpose is to lobby for changes in the laws.

• Gifts to civic leagues, social and sports clubs, labor unions, and chambers of commerce.

• Value of benefits received in connection with a contribution to a charitable organization. See Pub. 526 for exceptions.

· Cost of tuition.

#### Line 2—Gifts by Cash or Check

Enter on line 2 the total value of gifts you made in cash or by check (including out-of-pocket expenses) unless a limit on deducting gifts applies to you. For more information about the limits on deducting gifts, see <u>Limit on amount you can deduct</u>, earlier. If your deduction is limited, you may have a carryover to next year. See Pub. 526 for more information.

Deduction for gifts by cash or check limited. If your deduction for the gifts you made in cash or by check is limited, see Pub. 526 to figure the amount you can deduct. Only enter on line 2 the deductible value of gifts you made in cash or by check.

**Recordkeeping.** For any contribution made in cash, regardless of the amount, you must maintain as a record of the contribution a bank record (such as a canceled check or credit card statement) or a written record from the charity. The written record must include the name of the charity, date, and amount of the contribution. If you made contributions through payroll deduction, see Pub. 526 for information on the records you must keep. Do not attach the record to your tax return. Instead, keep it with your other tax records.

For contributions of \$250 or more, you must also have a contemporaneous written acknowledgment from the charitable organization. See <u>Gifts of \$250 or</u> <u>more</u>, earlier, for more information. You will still need to keep a record of when you made the cash contribution if the contemporaneous written acknowledgment does not include that information.

## **Qualified Contributions**

In general, you can elect to treat gifts by cash or check as qualified contributions if the gift was paid in 2022 to a qualified charitable organization. This election isn't available for contributions to an organization described in section 509(a)(3) or for the establishment of a new, or maintenance of an existing, donor advised fund as defined in section 4966(d)(2). For details, see Pub. 526.

Qualified contributions are not subject to a limitation based on a percentage of adjusted gross income; however, certain limits may apply if your qualified contributions are more than the amount on Form 1040-NR, line 11, minus all other allowable contributions. For details, see Pub. 526.

Include any contributions that you elect to treat as qualified contributions in the total amount reported on Schedule A (Form 1040-NR), line 2. Indicate the election by also entering the amount of your qualified contributions on the dotted line next to the Schedule A (Form 1040-NR), line 2, entry space.

# Line 3—Other Than by Cash or Check

Enter on line 3 the total value of your contributions of property other than by cash or check unless a limit on deducting gifts applies to you. For more information about the limits on deducting gifts, see <u>Limit on amount</u> <u>you can deduct</u>, earlier. If your deduction is limited, you may have a carryover to next year. See Pub. 526 for more information.

Deduction for gifts other than by cash or check limited. If your deduction for the contributions of property other than by cash or check is limited, see Pub. 526 to figure the amount you can deduct. Only enter on line 3 the deductible value of your contributions of property other than by cash or check.

Valuing contributions of used

**items.** If you gave used items, such as clothing or furniture, deduct their fair market value at the time you gave them. Fair market value is what a willing buyer would pay a willing seller when neither has to buy or sell and both are aware of the conditions of the sale. For more details on determining the value of donated property, see Pub. 561.

**Deductions more than \$500.** If the amount of your deduction is more than \$500, you must complete and attach Form 8283. For this purpose, the "amount of your deduction" means your deduction before applying any income limits that could result in a carryover of contributions.

*Contribution of motor vehicle, boat, or airplane.* If you deduct more than \$500 for a contribution of a motor vehicle, boat, or airplane, you must also attach a statement from the charitable organization to your paper return. The organization may use Form 1098-C to provide the required information.

If your total deduction is over \$5,000 (\$500 for certain contributions of clothing and household items (see below)), you may also have to get appraisals of the values of the donated property.

See Form 8283 and its instructions for details.

**Contributions of clothing and household items.** A deduction for these contributions will be allowed only if the items are in good used condition or better. However, this rule does not apply to a contribution of any single item for which a deduction of more than \$500 is claimed and for which you include a qualified appraisal and Form 8283 with your tax return.

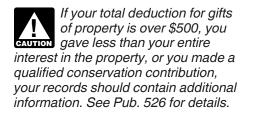
**Recordkeeping.** If you gave property, you should keep a receipt or written statement from the organization you gave the property to, or a reliable written record, that shows the organization's name and address, the date and location of the gift, and a description of the property. For each gift of property, you should also keep reliable written records that include the following.

• How you figured the property's value at the time you gave it. If the value was determined by an appraisal, keep a signed copy of the appraisal.

The cost or other basis of the property if you must reduce it by any ordinary income or capital gain that would have resulted if the property had been sold at its fair market value.
How you figured your deduction if you chose to reduce your deduction for gifts of capital gain property.

Any conditions attached to the gift.

If the gift of property is \$250 or more, you must also have a contemporaneous written acknowledgment from the charitable organization. See <u>Gifts of \$250 or</u> <u>more</u>, earlier, for more information. Form 8283 doesn't satisfy the contemporaneous written acknowledgment requirement, and a contemporaneous written acknowledgment is not a substitute for the other records you may need to keep if you gave property.



### Line 4—Carryover From Prior Year

You may have contributions that you could not deduct in an earlier year because they exceeded the limits on the amount you could deduct. In most cases, you have 5 years to use contributions that were limited in an earlier year. Carryover amounts from contributions made in 2020 or 2021 are subject to a 60% limitation if you deduct those amounts in 2022. After applying those limits, enter the amount of your carryover that you are allowed to deduct this year. See Pub. 526 for details.

## Casualty and Theft Losses

#### Line 6—Casualty or Theft Loss(es)

Complete and attach Form 4684 to figure the amount of your loss. Only enter the amount from Form 4684, line 18, on line 6.

Do not enter a net qualified disaster loss from Form 4684, CAUTION line 15, on line 6. Instead, enter that amount, if any, on line 7. See Line 7, later, for information about reporting a net qualified disaster loss.

You may be able to deduct part or all of each loss caused by theft, vandalism, fire, storm, or similar causes; car, boat, and other accidents; and corrosive drywall. You may also be able to deduct money you had in a financial institution but lost because of the insolvency or bankruptcy of the institution. See Pub. 547 for the limitations.

You can only deduct nonbusiness/ personal casualty or theft losses attributable to a federally declared disaster and only to the extent that:

1. The amount of each separate casualty or theft loss is more than \$100; and

2. The total amount of all losses during the year (reduced by the \$100 limit discussed in (1)) is more than

10% of the amount shown on Form 1040-NR, line 11.

An exception to the rule limiting the deduction for CAUTION personal casualty and theft losses to disaster losses applies where you have personal casualty gains not attributable to a federally declared disaster. In this case, vou may deduct personal casualty losses that are not attributable to a federally declared disaster to the extent they don't exceed your personal casualty gains.

See the Instructions for Form 4684, Casualties and Thefts, and Pub. 547, Casualties, Disasters, and Thefts, for more information.

#### Other Itemized Deductions

#### Line 7—Other

Increased standard deduction reporting for certain students and business associates from India. If you are a student or business apprentice from India who is eligible for the benefits of Article 21(2) of the United States-India Income Tax Treaty, if you are electing the standard deduction, and if you have a net qualified disaster loss on Form 4684, line 15, you can claim an increased standard deduction using Schedule A (Form 1040-NR) by doing the following.

1. List the amount from Form 4684, line 15, as "Net Qualified Disaster Loss" on the dotted line next to line 7 of your Schedule A (Form 1040-NR), and attach Form 4684 to your Schedule A (Form 1040-NR).

2. List your standard deduction amount as "Standard Deduction Claimed With Qualified Disaster Loss" on the dotted line next to line 7.

3. Combine the two amounts on line 7 of your Schedule A (Form 1040-NR) and enter the sum on Form 1040-NR, line 12.

Do not enter an amount on any other line of Schedule A (Form 1040-NR).

Net qualified disaster loss reporting. If you have a net qualified disaster loss on Form 4684, line 15, of property located in the United States, list the amount from Form 4684, line 15, on the dotted lines next to line 7 as "Net Qualified Disaster Loss" and include with your other

miscellaneous deductions on line 7. Also be sure to attach Form 4684.



Don't include your net qualified disaster loss on CAUTION line 6.

Only certain expenses can be deducted on this line. List the type and amount of each such expense on the dotted lines next to line 7 and enter the total of these expenses on line 7. If you are filing a paper return and you cannot fit all your expenses on the dotted lines next to line 7, attach a statement instead showing the type and amount of each expense. Enter one total on line 7. Examples of these expenses follow.

 Gambling losses effectively connected with a U.S. trade or business (gambling losses include, but aren't limited to, the cost of non-winning bingo, lottery, and raffle tickets), but only to the extent of gambling winnings reported on Schedule 1 (Form 1040), line 8b.

· Casualty and theft losses of income-producing property from Form 4684, lines 32 and 38b, or Form 4797, line 18a.

 Deduction for repayment of amounts under a claim of right if over \$3,000. See Pub. 525 for details.

- · Certain unrecovered investment in a pension.
- Impairment-related work expenses of a disabled person.

For more details, see Pub. 529.

## **Total Itemized Deductions** Line 8

Enter the total of lines 1b, 5, 6, and 7 on line 8. Also enter this amount on Form 1040-NR, line 12.

# Instructions for Schedule NEC (Form 1040-NR)—Tax on Income Not Effectively Connected With a U.S. Trade or **Business**

Do not use Schedule NEC (Form 1040-NR) with Form CAUTION 1040 or Form 1040-SR. Use Schedule NEC (Form 1040-NR) only with Form 1040-NR.

Enter your income in the row that lists the correct category of income and in the column that lists the correct tax rate under a tax treaty or the general U.S. tax rules. Use column (d) if the income is subject to a 0% rate or if the rate is not listed in column (a), (b), or (c). Include income only to the extent it is U.S. source and not effectively connected with the conduct of a trade or business in the United States.

You can download the complete text of most U.S. tax treaties at IRS.gov. Enter "tax treaties" in the search box and click on *United States Income Tax Treaties - A to Z*.

#### Withholding of tax at the source.

Tax must be withheld at the source on income not effectively connected with a U.S. trade or business that is paid to nonresident aliens. The withholding is generally at a 30% rate. The tax must be withheld by the person who pays the income. For details, see Pub. 519, Pub. 515, and section 1441 and its regulations.

Certain amounts paid for guarantees of indebtedness issued after September 27, 2010, are U.S. source income. If the payments are not made in connection with a U.S. trade or business, tax must be withheld.

*Exceptions.* There are exceptions to the general rule. The withholding tax rate may be lower or the income may be exempt if your country of tax residence and the United States have a treaty setting lower rates. See Treaty Table 1, Tax Rates on Income Other Than Personal Service Income Under Chapter 3, Internal Revenue Code, and Income Tax Treaties, available at *IRS.gov/Individuals/International-Taxpayers/Tax-Treaty-Tables*.

The 30% tax applies only to amounts included in gross income. For example, the tax applies only to the part of a periodic annuity or pension payment that is subject to tax. It does not apply to the part that is a return of your cost.

# Categories of Noneffectively Connected Income

The following list gives only a general idea of the types of income to include on Schedule NEC. The instructions for a specific line include more information and any exceptions to withholding. For more information, see Pub. 519 and Pub. 515. 1. Income that is fixed or periodic, such as interest (see below for original issue discount), dividends, rents, salaries, wages, premiums, annuities, other compensation, or certain alimony received (see the Caution below). Other items of income, such as royalties, may also be subject to the 30% tax.

2. Gains, other than capital gains, from the sale or exchange of patents, copyrights, and other intangible property.

Alimony you received pursuant to a divorce or separation agreement entered into **on or before** December 31, 2018, is income on your 2022 Form 1040-NR unless that agreement was changed after December 31, 2018, to expressly provide that alimony you received isn't included in your income. Alimony you received is not included in your income if you entered into the divorce or separation agreement after December 31, 2018. For more information, see Pub. 504.

3. Original issue discount (OID). If you sold or exchanged the obligation, include in income the OID that accrued while you held the obligation minus the amount previously included in income. If you received a payment on an OID obligation, see Pub. 519.

4. Capital gains in excess of capital losses from U.S. sources during 2022. Include these gains only if you were in the United States at least 183 days during 2022.

5. Prizes, awards, and certain gambling winnings. Proceeds from lotteries, raffles, etc., are gambling winnings (see Pub. 519 for exceptions). You must report the full amount of your winnings unless you are a resident of Canada.

See Lines 10a Through <u>10c—Gambling</u> <u>Winnings—Residents of</u> <u>Canada and Line 11—Gambling</u> <u>Winnings—Residents of Countries</u> <u>Other Than Canada, later.</u>

# Lines 1a, 1b, and 1c—Dividends

Except as provided next, include all dividends paid by U.S. corporations on line 1a. Include all U.S. source dividends paid by foreign corporations on line 1b. Include all dividend

equivalent payments received with respect to section 871(m) transactions on line 1c. A dividend includes a substitute dividend payment made to the transferor of a security in a securities lending transaction or a sale-repurchase transaction that would be treated as a dividend if it were a distribution on the transferred security.

#### Dividend equivalent payments.

Dividends also include all dividend equivalent payments made after September 13, 2010. Currently, dividend equivalent payments include (1) substitute dividends, (2) payments made pursuant to a specified notional principal contract, (3) payments made pursuant to a specified equity-linked instrument that are (directly or indirectly) contingent on, or determined by reference to, the payment of a dividend from U.S. sources, and (4) any payment determined by regulations to be substantially similar to a payment in (1) or (2) above.

A notional principal contract that is treated as a specified notional principal contract as of January 1, 2017, will remain a specified notional principal contract after January 1, 2017.

For payments made on or after January 1, 2017, a notional principal contract is a simple notional principal contract under Regulations section 1.871-15(d)(2)(i) or a complex notional principal contract under Regulations section 1.871-15(d)(2)(ii). In 2017 and 2018, a simple notional principal contract that has a delta of one with respect to an underlying security when the notional principal contract is issued is a specified notional principal contract. Beginning in 2019, these rules will also apply to certain non-delta-one notional principal contracts. Similar rules apply to a complex notional principal contract; however, a complex notional principal contract is subject to the substantial equivalence test rather than the delta test. See Regulations section 1.871-15(h) for rules relating to the substantial equivalence test.

For more information on dividend equivalent payments, see Pub. 519 and Pub. 515. For information on payments with respect to notional principal contracts and equity-linked instruments, see Regulations section 1.871-15.

*Exceptions.* The following items of dividend income that you received as a nonresident alien are generally exempt from the 30% tax.

 Interest-related dividends received from a mutual fund.

 Short-term capital gain dividends from a mutual fund only if you were present in the United States for less than 183 days during the tax year.

 If a U.S. corporation in existence beginning before January 1, 2011, received 80% of its gross income from the active conduct of a foreign business, and continues to receive 80% of its gross income from the active conduct of a foreign business, the part of the dividend attributable to the foreign gross income.

• U.S. source dividends paid by certain foreign corporations. For more information, including other exceptions to withholding, see Dividends in Pub. 519 and Pub. 515.

#### Lines 2a Through 2c—Interest

Include all interest on the appropriate line 2a, 2b, or 2c.

**Exceptions.** The following items of interest income that you received as a nonresident alien are generally exempt from the 30% tax.

 Interest from a U.S. bank, savings and loan association, or similar institution, and from certain deposits with U.S. insurance companies.

 Portfolio interest on obligations issued after July 18, 1984.



Interest payments on foreign bearer obligations (bonds not CAUTION issued in registered format and held by non-U.S. holders) issued on or after March 19, 2012, are not eligible for the portfolio interest exception to withholding.

For more information, including other exceptions to withholding, see Interest Income in Pub. 519 and Interest in Pub. 515.

# Line 6—Real Property Income and Natural Resources **Royalties**

Enter income from real property on line 6. Do not include any income that you elected to treat as effectively connected and included on Schedule 1 (Form 1040), line 5. For more

information, see the instructions for Schedule 1, line 5, earlier.

## Line 8—Social Security **Benefits (and Tier 1 Railroad Retirement Benefits Treated as** Social Security)

85% of the U.S. social security and equivalent railroad retirement benefits you received are taxable. This amount is treated as U.S. source income not effectively connected with a U.S. trade or business. It is subject to the 30% tax rate, unless exempt or taxed at a reduced rate under a U.S. tax treaty. Social security benefits include any monthly benefit under title II of the Social Security Act or the part of a tier 1 railroad retirement benefit treated as a social security benefit. They do not include any Supplemental Security Income (SSI) payments.

You should receive a Form SSA-1042S showing the total social security benefits paid to you in 2022 and the amount of any benefits you repaid in 2022. If you received railroad retirement benefits treated as social security, you should receive a Form RRB-1042S.

Enter 85% of the total amount from box 5 of all of your Forms SSA-1042S and Forms RRB-1042S in the appropriate column of line 8 of Schedule NEC. Attach a copy of each Form SSA-1042S and RRB-1042S to the front of Form 1040-NR.

Social security information. Social security beneficiaries can now get a variety of information from the SSA website with a my Social Security account, including getting a replacement Form SSA-1099 or Form SSA-1042S if needed. For more information and to set up an account, go to SSA.gov/myaccount.

#### Form RRB-1099 or Form

RRB-1042S. If you need a replacement Form RRB-1099 or Form RRB-1042S, call the Railroad Retirement Board at 877-772-5772 or go to <u>RRB.gov</u>.

## Line 9—Capital Gain

Enter the amount from Schedule NEC (Form 1040-NR), line 18.

### Lines 10a Through 10c—Gambling Winnings—Residents of Canada

If you are a resident of Canada who is not engaged in the trade or business of gambling, enter all gambling winnings on line 10a. Include proceeds from lotteries and raffles. Do not include winnings from blackjack, baccarat, craps, roulette, or big-6 wheel. You can deduct your U.S. source gambling losses to the extent of your U.S. source gambling winnings. Enter your gambling losses on line 10b. Enter your net gambling income on line 10c, column (c). If line 10b is more than line 10a, enter -0- on line 10c. A net loss from gambling activities is not deductible.

## Line 11—Gambling Winnings—Residents of **Countries Other Than Canada**

If you are not engaged in the trade or business of gambling and are a resident of a country that has a tax treaty with the United States, you may be exempt by treaty from paying tax on gambling winnings. If your gambling winnings are exempt by treaty, enter all gambling winnings on line 11, column (d), specifying 0%. You must know the terms of the tax treaty between the United States and the country of which you claim to be a resident to properly claim an exemption from withholding. You can download the complete text of most U.S. tax treaties at IRS.gov. Enter "tax treaties" in the search box and click on United States Income Tax Treaties - A to Z.

If you are not engaged in the trade or business of gambling and are a resident of Malta, enter all gambling winnings on line 11, column (a).

If you are not engaged in the trade or business of gambling and are a resident of a country without a tax treaty with the United States or a resident of a country with a tax treaty that does not provide a reduced rate of, or exemption from, withholding for gambling winnings, enter all gambling winnings on line 11, column (c).

Include proceeds from lotteries and raffles. Do not include winnings from blackjack, baccarat, craps, roulette, or big-6 wheel. You cannot offset losses against winnings and report the

difference unless the winnings and losses are from the same session.

If you have winnings from **TIP** blackjack, baccarat, craps, roulette, or big-6 wheel, and the casino gave you a Form 1042-S showing that tax was withheld, enter these winnings on line 11, column (d), and enter 0% as the tax rate. You can claim a refund of the tax.

## Line 12—Other

Include all U.S. source income that has not been reported on another line or is not excluded from tax. This includes prizes and awards. It also includes the tax withheld pursuant to section 5000C on specified federal procurement payments.

## Lines 16 Through 18—Capital **Gains and Losses From Sales** or Exchanges of Property

Include these gains only if you were in the United States at least 183 days during 2022. They are not subject to U.S. tax if you were in the United States less than 183 days during the tax year. In determining your net gain, do not use the capital loss carryover. Losses from sales or exchanges of capital assets in excess of similar gains are not allowed. Enter the amount from line 18 on line 9. If you had a gain or loss on disposing of a U.S. real property interest, see Dispositions of U.S. Real Property Interests, earlier.

Include all applicable gains regardless of whether you CAUTION received a Form 1099-K from a third party settlement organization or a credit card company.

# Instructions for Schedule OI (Form 1040-NR) Other Information



Do not use Schedule Ol (Form 1040-NR) with Form CAUTION 1040 or Form 1040-SR. Use Schedule OI (Form 1040-NR) only with Form 1040-NR.

#### Answer all questions.

#### Item A

List all countries of which you were a citizen or national during the tax year.

## Item B

List the foreign country in which you claimed residence for tax purposes during the tax year.

## Item C

If you have ever completed immigration Form I-485 and submitted the form to the U.S. Citizenship and Immigration Services, or have ever completed a Form DS-230 or Form DS-260 and submitted it to the Department of State, you have applied to become a green card holder (lawful permanent resident) of the United States. As of September 1, 2013, the electronic DS-260, Online Immigrant Visa Application and Registration, replaced the paper-based DS-230, Application for Immigrant Visa and Alien Registration, for all immigrant visa applications.

## Item D

If you checked "Yes" for D1 or D2, you may be a U.S. tax expatriate and special rules may apply to you. See Expatriation Tax in chapter 4 of Pub. 519 for more information.

#### Item E

If you had a visa on the last day of the tax year, enter your visa type. Examples include the following.

- B-1 Temporary business visitor.
- F-1 Academic student.
- H-1B Specialty occupation.
- J-1 Exchange visitor.

If you don't have a visa, enter your U.S. immigration status on the last day of the tax year. For example, if you entered under the visa waiver program, enter "VWP" and the name of the Visa Waiver Program Country.

If you were present in the United States on the last day of the tax year, and you have no U.S. immigration status, enter "Present in U.S.-No U.S. immigration status." If you weren't present in the United States on the last day of the tax year, and you have no U.S. immigration status, enter "Not present in U.S.-No U.S. immigration status."

# Item F

If you ever changed your visa type or U.S. immigration status, check the "Yes" box. For example, you entered the United States in 2021 on an F-1 visa as an academic student. On August 21, 2022, you changed to an H-1B visa as a teacher. You will check the "Yes" box and enter on the dotted line "Changed status from F-1 student to H-1B teacher on August 21, 2022."

## Item G

Enter the dates you entered and left the United States during 2022 on short business trips or to visit family, go on vacation, or return home briefly. If necessary, attach another page to list the additional dates.

If you are a resident of Canada or Mexico and commute to work in the United States on more than 75% of the workdays during your working period, you are a regular commuter and do not need to enter the dates you entered and left the United States during the year. Commute means to travel to work and return to your residence within a 24-hour period. Check the appropriate box for Canada or Mexico and skip to item H. See Days of Presence in the United States in chapter 1 of Pub. 519.

If you were in the United States on January 1, enter 1/1 as the first date you entered the United States. If you were in the United States on December 31, do not enter any date departed.

## Item H

Review your entry and passport stamps or other records to count the number of days you were actually present in the United States during the years listed. A day of presence is any day that you are physically present in the United States at any time during the 24-hour period beginning at 12:01 a.m. For the list of exceptions to the days you must count as actually present in the United States, see Substantial Presence Testand Days of Presence in the United States in chapter 1 of Pub. 519. If you were not in the United States on any day of the year, enter -0-.

## Item I

If you filed a U.S. income tax return for a prior year, enter the latest year for which you filed a return and the form number you filed.

## Item J

If you are filing this return for a trust, check the first "Yes" box. Check the second "Yes" box if you checked the first "Yes" box and at least one of the following statements applies to the trust.

• The trust (or any part of the trust) is treated as a **grantor trust** under the grantor trust rules (sections 671 through 679), whether or not the person who is treated as the owner of the trust is a U.S. person.

• The trust made a **distribution** or **loan** to a U.S. person during the tax year. A distribution (direct or indirect) or loan includes the uncompensated use of trust property (section 643(i)(2) (E)).

• The trust received a **contribution** from a U.S. person during the tax year.

See the Instructions for Form 3520.

A U.S. person is a U.S. citizen or resident alien, a domestic partnership, a domestic corporation, any estate other than a foreign estate, a domestic trust, or any other person who is not a foreign person. See Pub. 519 for more information.

#### Item K

If you received total compensation of \$250,000 or more for 2022, check the first "Yes" box. If you checked the first "Yes" box, check the second "Yes" box if you are using an alternative method to determine the source of the compensation. Total compensation includes all compensation from sources within and outside the United States.

If you check the second "Yes" box, you must attach a statement to your return. For details about the statement and the alternative method, see <u>Services Performed Partly Within and</u> <u>Partly Outside the United States</u>, earlier.

## Item L

If you are claiming exemption from income tax under a U.S. income tax treaty with a foreign country on Form 1040-NR, you must provide all the information requested in item L.

Line 1. If you are a resident of a treaty country (that is, you qualify as a resident of that country within the meaning of the tax treaty between the United States and that country), you must know the terms of the tax treaty between the United States and that country to properly complete item L. You can download the complete text of most U.S. tax treaties at IRS.gov. Enter "tax treaties" in the search box and click on United States Income Tax Treaties - A to Z. Technical explanations for many of those treaties are also available at that site.

*Column (a), Country.* Enter the treaty country that qualifies you for treaty benefits.

*Column (b), Tax treaty article.* Enter the number of the treaty article that exempts the income from U.S. tax.

Column (c), Number of months claimed in prior tax years. Enter the number of months in prior tax years for which you claimed an exemption from U.S. tax based on the specified treaty article.

**Column (d), Amount of exempt income in current tax year.** Enter the amount of income in the current tax year that is exempt from U.S. tax based on the specified treaty article.

*Line (e), Total.* Add the amounts in column (d). Enter the total on Schedule OI (Form 1040-NR), item L, line 1e, and on Form 1040-NR, page 1, line 1k. Do not include this amount on any other line of the Form 1040-NR.

Attach any Form 1042-S you received for treaty-exempt income to Form 1040-NR, page 1. If required, also attach Form 8833. See <u>Treaty-based return position</u> <u>disclosure</u>, later.

Example. Andrea is a citizen of Italy and was a resident there until September 2021, when Andrea moved to the United States to accept a position as a high school teacher at an accredited public school. Andrea came to the United States on a J-1 visa (Exchange visitor) and signed a contract to teach for 2 years at this U.S. school. Andrea began teaching in September 2021 and plans to continue teaching through May 2023. Andrea's salary per school year is \$40,000. Andrea plans to return to Italy in June 2023 and resume Andrea's Italian residence. For calendar year 2022, Andrea earned \$40,000 from the teaching position, which is exempt from income tax per Article 20 of the tax treaty between the United States and Italy.

For tax year 2022, Andrea completes Schedule OI, item L, by entering "Italy" in column (a), the applicable tax treaty article, "20," in column (b), the number of months of treaty-exempt income in prior years, "4," in column (c), and the amount of exempt income in the current tax year, "\$40,000," in column (d). Andrea will report the total amount of exempt income in row (e), "\$40,000," on Form 1040-NR, line 1k.

**Line 2.** Check "Yes" if you were subject to tax in a foreign country on any of the income reported in line 1, column (d).

Line 3. Check "Yes" if you are claiming tax treaty benefits pursuant to a Competent Authority determination allowing you to do so. You must attach to your tax return a copy of the Competent Authority determination letter.

If you are claiming tax treaty benefits and you failed to submit adequate documentation to a withholding agent, you must attach to your tax return all information that would have otherwise been required on the withholding tax document (for example, all information required on Form W-8BEN (Individuals), Form W-8BEN-E (Entities), or Form 8233).

**Treaty-based return position disclosure.** If you take the position that a treaty of the United States overrides or modifies any provision of the Internal Revenue Code and that position reduces (or potentially reduces) your tax, you must generally report certain information on Form 8833 and attach it to Form 1040-NR.

If you fail to report the required information, you will be charged a penalty of \$1,000 for each failure, unless you show that such failure is due to reasonable cause and not willful neglect. For more details, see Form 8833 and its instructions.

*Exceptions.* You do not have to file Form 8833 for any of the following. See Pub. 519 for more items.

1. You claim a treaty that reduces the withholding tax on interest, dividends, rents, royalties, or other fixed or determinable annual or periodic income ordinarily subject to the 30% rate.

2. You claim a treaty that reduces or modifies the taxation of income from dependent personal services, pensions, annuities, social security and other public pensions, or income of artists, athletes, students, trainees, or teachers. This includes taxable scholarship and fellowship grants.

3. You claim an International Social Security Agreement, or a Diplomatic or Consular Agreement, reduces or modifies the taxation of income.

4. You are a partner in a partnership or a beneficiary of an estate or trust that reports the required information on its return.

5. The payments or items of income that are otherwise required to be disclosed total no more than \$10,000.

#### Item M

Line 1. Check the box if 2022 is the first year you are making an election to treat income from real property located in the United States as effectively connected with a U.S. trade or business under section 871(d). The election applies to all income from real property located in the United States and held for the production of income and to all income from any interest in that property.

The election will remain effective for all future tax years unless you revoke it. See chapter 4 of Pub. 519 for more details on how to make and revoke this election.

Line 2. Check the box if:

1. You have made an election in a previous tax year to treat income from real property located in the United States as effectively connected with a U.S. trade or business under section 871(d), and

2. You haven't revoked that election.

# **Tax Topics**

All topics are available in Spanish (and most topics are available in Chinese, Korean, Vietnamese, and Russian).

You can read these Tax Topics at *IRS.gov/TaxTopics*.

#### Tax information for aliens.

• 851—Resident and nonresident aliens.

- 856—Foreign tax credit.
- 857—Individual taxpayer

identification number (ITIN)—Form W-7.

858—Alien tax clearance.

# Disclosure, Privacy Act, and Paperwork Reduction Act Notice

We ask for the information on this form to carry out the Internal Revenue laws of the United States. Sections 6001, 6011, and 6012(a) and their regulations require that you give us the information.

We need it to ensure that you are complying with these laws and to allow us to figure and collect the right amount of tax. Section 6109 requires you to provide your identifying number. If you fail to provide the requested information in a timely manner, you may be charged penalties and interest and be subject to criminal prosecution. We may also have to disallow the exemptions, exclusions, credits, deductions, or adjustments; this could make the tax higher or delay any refund. Interest may also be charged.

This notice applies to all papers you file with us, including this tax return. It also applies to any questions we need to ask to complete, correct, or process your return; figure your tax; and collect tax, interest, or penalties. You are not required to provide the information requested on a form that is subject to the Paperwork Reduction Act unless the form displays a valid OMB control number. Books or records relating to a form or its instructions must be retained as long as their contents may become material in the administration of any Internal Revenue law.

Generally, tax returns and return information are confidential, as required by section 6103. However, section 6103 allows or requires the Internal Revenue Service to disclose or give the information shown on your tax return to others as described in the Code. For example, we may disclose your tax information to the Department of Justice, to enforce federal civil and criminal tax laws, and to cities, states, the District of Columbia, and U.S. commonwealths or possessions to carry out their tax laws. We may disclose your tax information to the Department of Treasury and contractors for tax administration purposes; and to other persons as necessary to obtain information needed to determine the amount of or to collect the tax you

owe. We may disclose your tax information to the Comptroller General of the United States to permit review of the Internal Revenue Service. We may disclose your tax information to committees of Congress: federal, state, and local child support agencies; and to other federal agencies for purposes of determining entitlement for benefits or the eligibility for and the repayment of loans. We may also disclose this information to other countries under a tax treaty, to federal and state agencies to enforce federal nontax criminal laws, or to federal law enforcement and intelligence agencies to combat terrorism.

Please keep this notice with your records. It may help you if we ask you for other information. If you have any questions about the rules for filing and giving information, call or visit any Internal Revenue Service office.

# We Welcome Comments on Forms

We try to create forms and instructions that can be easily understood. Often, this is difficult to do because our tax laws are very complex. For some people with income mostly from wages, filling in the forms is easy. For others who have businesses, pensions, stocks, rental income, or other investments, it is more difficult.

We welcome your comments about these instructions and your suggestions for future editions. You can send us comments through *IRS.gov/FormComments*. Or you can write to the:

> Internal Revenue Service Tax Forms and Publications 1111 Constitution Ave. NW IR-6526 Washington, DC 20224 U.S.A.

Don't send your Form 1040-NR to this address. Instead, see <u>Where To File</u>, earlier.

Although we cannot respond individually to each comment received, we do appreciate your feedback and will consider your comments as we revise our tax forms and instructions.

# **Estimates of Taxpayer Burden**

Reported time and cost burdens are national averages and do not necessarily reflect a "typical" case. The estimated average time burden for all taxpayers filing a Form 1040-NR is 13 hours, with an average cost of \$250 (see the amount in the table below), per return. This average includes all related forms and schedules, across all preparation methods and taxpayer activities. Within these estimates, there is significant variation in taxpayer activity.

Out-of-pocket costs include any expenses incurred by taxpayers to prepare and submit their tax returns. Examples include tax return preparation and submission fees, postage and photocopying costs, and tax preparation software costs. Tax preparation fees vary widely depending on the tax situation of the taxpayer, the type of professional preparer, and the geographic area.

If you have comments concerning the time and cost estimates, you can contact us at either one of the addresses shown under <u>We Welcome</u> <u>Comments on Forms</u>, earlier.

## Estimates of Taxpayer Burden

The table shows burden estimates as of November 2022 for taxpayers filing a 2022 Form 1040-NR tax return.

Form	Average Time Burden (Hours)	Average Cost*			
1040-NR	13	\$250			
* Dellara rounded to the pearest \$10					

### **Taxpayer Bill of Rights**

All taxpayers have fundamental rights they should be aware of when dealing with the IRS. The Taxpayer Bill of Rights, which the IRS adopted in June of 2014, takes existing rights in the tax code and groups them into the following 10 broad categories, making them easier to understand. Explore your rights and our obligations to protect them.

The right to be informed. Taxpayers have the right to know what they need to do to comply with the tax laws. They are entitled to clear explanations of the laws and IRS procedures in all tax forms, instructions, publications, notices, and correspondence. They have the right to be informed of IRS decisions about their tax accounts and to receive clear explanations of the outcomes.

The right to quality service. Taxpayers have the right to receive prompt, courteous, and professional assistance in their dealings with the IRS, to be spoken to in a way they can easily understand, to receive clear and easily understandable communications from the IRS, and to speak to a supervisor about inadequate service.

The right to pay no more than the correct amount of tax. Taxpayers have the right to pay only the amount of tax legally due, including interest and penalties, and to have the IRS apply all tax payments properly.

The right to challenge the IRS's position and be heard. Taxpayers have the right to raise objections and provide additional documentation in response to formal IRS actions or proposed actions, to expect that the IRS will consider their timely objections and documentation promptly and fairly, and to receive a response if the IRS does not agree with their position.

The right to appeal an IRS decision in an independent forum. Taxpayers are entitled to a fair and impartial administrative appeal of most IRS decisions, including many penalties, and have the right to receive a written response regarding the IRS Independent Office of Appeals' decision. Taxpayers generally have the right to take their cases to court.

**The right to finality.** Taxpayers have the right to know the maximum amount of time they have to challenge the IRS's position as well as the maximum amount of time the IRS has to audit a particular tax year or collect a tax debt. Taxpayers have the right to know when the IRS has finished an audit.

The right to privacy. Taxpayers have the right to expect that any IRS inquiry, examination, or enforcement action will comply with the law and be no more intrusive than necessary, and will respect all due process rights, including search and seizure protections, and will provide, where applicable, a collection due process hearing.

The right to confidentiality. Taxpayers have the right to expect that any information they provide to the IRS will not be disclosed unless authorized by the taxpayer or by law. Taxpayers have the right to expect appropriate action will be taken against employees, return preparers, and others who wrongfully use or disclose taxpayer return information.

The right to retain representation. Taxpayers have the right to retain an authorized representative of their choice to represent them in their dealings with the IRS. Taxpayers have the right to seek assistance from a <u>Low Income</u> <u>Taxpayer Clinic</u> if they cannot afford representation.

**The right to a fair and just tax system.** Taxpayers have the right to expect the tax system to consider facts and circumstances that might affect their underlying liabilities, ability to pay, or ability to provide information timely. Taxpayers have the right to receive assistance from the <u>Taxpayer Advocate Service</u> if they are experiencing financial difficulty or if the IRS has not resolved their tax issues properly and timely through its normal channels.

Learn more at IRS.gov/TaxpayerRights.

### 2022 Tax Rate Schedule for Estates and Trusts

#### Estates or Trusts. Use Schedule W below to figure your tax.

#### Schedule W

Estates or Trusts—Use this schedule for a nonresident alien estate or trust

# If line 15 is:

If line 15 is:	The tax is:			
	Over—	But not over—		Of the amount over—
	\$0	\$2,750	10%	\$0
	\$2,750	\$9,850	\$275.00 + 24%	\$2,750
	\$9,850	\$13,450	\$1,979.00 + 35%	\$9,850
	\$13,450		\$3,239.00 + 37%	\$13,450

#### Index

#### Α

Additional Child tax credit 21 Additional tax on IRAs and other qualified retirement plans 33 Address change. 16 Address, foreign country 16 Address, P.O. box. 16 Alternative minimum tax 32 Amended return 24 Amount paid with request for extension to file 36 Amount refunded to you 22 Amount you owe 22 Annuities 18 Assistance (See Tax help) Attachments to the return 22 Avoid common mistakes 24

#### В

Business income or (loss): Stocks, securities, and commodities income as a dealer in <u>28</u>

#### С

Capital gain distributions 19 Capital gain or (loss): Exceptions 19 Casualty and theft losses 40 Charity, gifts to 37 Contributions you can deduct 38 Contributions you can't deduct 38 Limit on the amount you can deduct 38 Recordkeeping 39 Charity, other than by cash or check 39 Clothing and household items 39 Recordkeeping 39 Child and dependent care expenses: Credit for 35 Child tax credit 20 Community income 14 **Competent Authority** determination requirement 44 Contributions to reduce debt held by the public 24 Contributions, carryover from prior year 40 Credit for federal tax on fuels 36 Credit for other dependents 20 Credits for taxes paid 13

#### D

Daycare expenses: Credit for <u>35</u> Death of a taxpayer <u>24</u> Decedents <u>7</u> Deduction for exemptions for estates and trusts only <u>20</u> Estates <u>20</u> Trusts <u>20</u>

#### Dependents 16

**Disclosure, Privacy Act, and Paperwork Reduction Act** Notice 45 **Dispositions of United States** real property interests 14 Dividends: Ordinary 18 Qualified 18 Dividends, not effectively connected with a U.S. trade or business 41 **Dividend equivalent** payments 41 Exceptions 42 Dual-status taxpayers 12 Restrictions 13 Dual-status year 12 How to figure tax for 13 Income subject to tax 13 What and where to file 12

#### Е

Educator expenses 30 Effectively connected income 16 Election to be taxed as a resident alien 12 Electronic filing (e-file) 4, 12 Estates 8 Exemption for 20 Estimated tax payments for 2022 21 Estimated tax payments for 2023 24 Excess social security and Tier 1 RRTA tax withheld 36 Expatriates 15 Extension of time to file: Amount paid with 36

#### F

Farm income or (loss) 28 Filing status 15 Married 15 Single 15 First-time homebuyer credit repayment 33 Foreign income taxed by the United States 15 Foreign tax credit 35 Form 1040-C: Credit for amount paid with 21 Form W-2 missing or incorrect 18 Free publications 9 Fringe benefits 17

## G

Gains and (losses) 19 From U.S. real property interests 14 Green card test 10

#### Н

Health insurance premiums, credit for <u>36</u> Health savings account deduction <u>30</u> Household employment taxes 33 How to report income on Form 1040-NR 14

#### Identity theft 24

Income: Fringe benefits 17 Not effectively connected with a U.S. trade or business: Schedule NEC 40 Other taxable income 28 To be reported 16 Income tax withholding (federal) for 2023 24 Individual retirement arrangements (IRAs) 31 Contributions to 31 Distributions from 18 Interest income 18, 42 Exceptions 42 Itemized deductions 19 Items to Note 9 Other reporting requirements 9 Self-employment tax 9 Social security or Medicare taxes withheld in error 9 Special rules for former U.S. citizens and former U.S. long-term residents 9

# Κ

Kinds of income 14

#### -

Lump-sum distributions 19

#### М

Mailing address <u>12</u> Medical insurance premiums, credit for <u>36</u> Miscellaneous deductions: Other <u>40</u> Moving expenses <u>31</u>

## Ν

Name and address 16 Estates and trusts 16 Engaged in a trade or business in the United States 16 Not engaged in a trade or business 16 Individuals 16 Name change 16 Net investment income tax 13 Noneffectively connected income: Capital gain 42 Capital gains and losses from sales or exchanges of property 43 Categories of 41 Gambling winnings-residents of Canada 42 Gambling winnings-residents of countries other than Canada 42 Other income 43

Railroad retirement benefits (Tier 1) <u>42</u> Real property income and natural resources royalties <u>42</u> Social security benefits <u>42</u> **Nonresident aliens, defined** <u>10</u> Green card test <u>10</u> Resident aliens, defined <u>10</u> Substantial presence test <u>10</u>

#### 0

One-half of self-employment tax deduction <u>31</u> Other gains or (losses) <u>28</u> Other nonrefundable credits <u>36</u> Other payments <u>36</u>

#### Ρ

Past due tax returns filing 24 Payments: Tax withholding 21 Penalties: Early withdrawal of savings 31 Pensions 18 Premium tax credit 7 Repayment of excess credit 33 Preparer, requirement to sign tax return 22 Private delivery services 12 Protect your tax records from identity theft 24 Public debt, gift to reduce the 24 Publications (See Tax help)

#### Q

Qualified business income deduction (Section 199A Deduction) <u>20</u> Qualifying surviving spouse <u>16</u>

#### R

Real property income election 14 Records, how long to keep 24 Refund 21 Refund information 27 Refund mailed 22 Refunds. Simplified procedure for claiming certain refunds 8 Rental real estate, royalties, partnerships, trusts, etc. 28 Reporting requirements-Other 9 Residential energy credits: Clean energy credit 35 Energy efficient home improvement credit 35 Retirement distributions (IRAs): Annuities 18 Pensions 18 Retirement plan deduction, self-employed 31 Retirement savings contributions credit (saver's credit) 35 Rounding off to whole dollars 16

#### s

Salaries and wages 16 Sales or exchanges, capital assets 19 Schedule 1 (Form 1040) 28 Schedule 2 (Form 1040) 32 Schedule 3 (Form 1040) 35 Schedule A, itemized deductions 37 Schedule D Tax Worksheet 20 Schedule NEC 40 Schedule OI, other information 43 Scholarship and fellowship grants: Degree candidate 29 Nondegree candidate 29 Self-employed health insurance deduction 31 Self-employed SEP, SIMPLE, and qualified plans 31 Services performed partly in

and partly out the U.S. 17

Sharing economy (gig) income 14 Signature 22 State and local income taxes, deduction for 37 Student loan interest deduction 31 Substantial presence test: Closer connection exception for foreign students 10 Closer connection to a foreign country 10 Exempt individual 10

#### Т

Tax 20 Tax and credits: Additional taxes: Alternative minimum tax 32 Tax help 24 Tax return information 24 Tax-exempt interest 18

Tax, qualified dividends and capital gain tax worksheet 20 Taxable refunds, credits, or offsets of state and local income taxes 28 Taxpayer Advocate Service (TAS) 3 Taxpayer Bill of Rights 47 Third party designee 22 Tier 1 RRTA tax withheld 36 Tip income 16, 18 Transportation tax 20 Treaty-exempt income 18 Treaty-exempt income, report 44 Trusts 8 Trusts, exemption deduction for  $\frac{20}{20}$ U

U.S. national <u>15</u> Unemployment compensation <u>28</u> Unreported social security and Medicare tax: Tip income Form 4137 33 Wages from an employer who did not withhold social security and Medicare tax Form 8919 33

#### W

We welcome comments on forms 45 What's new 5 When to file: Estates and trusts 11 Individuals 11 Where to file: Estates and trusts 12 Individuals 12 Who must file 7 Withholding of tax at the source: Exceptions 41 Write-in adjustments related to your effectively connected income 32